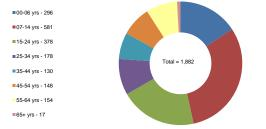
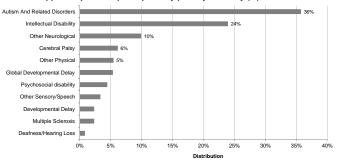


First Plans Plan Reviews

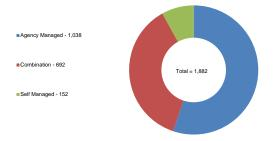
Approved plans for participants by age group



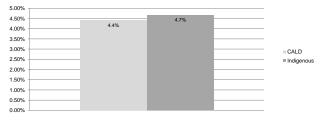
Approved plans for participants by primary disability (%)



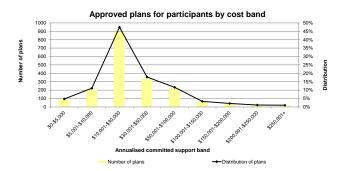
Approved plans for participants by management type

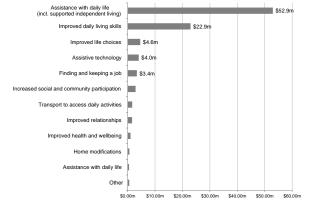


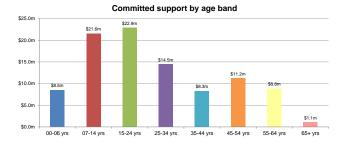
Proportion of participants with an approved plan



Funded supports







Average annualised plan statistics

25th Percentile = \$12,009 Median = \$21,927 75th Percentile = \$40,863 Mean = \$37,217

Approved funded support by category