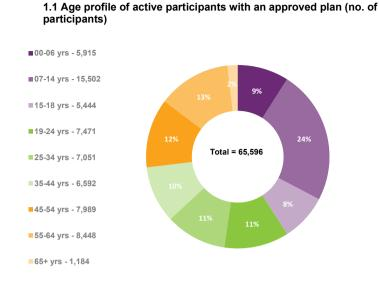
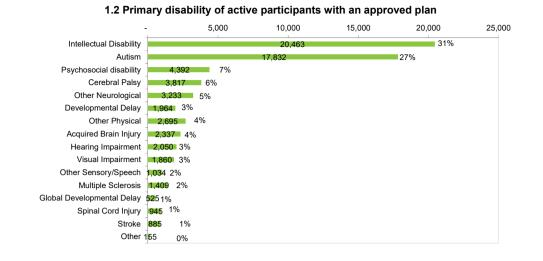


31 December 2017

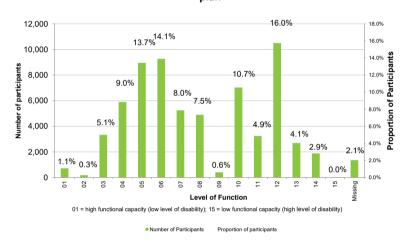
1. Participant characteristics



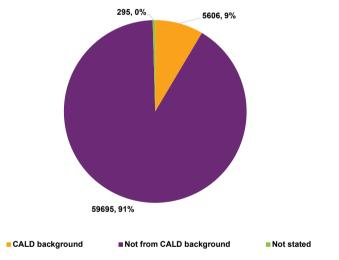


Number of participants
 Proportion of participants

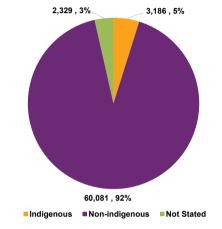
1.3 The level of function of active participants with an approved plan



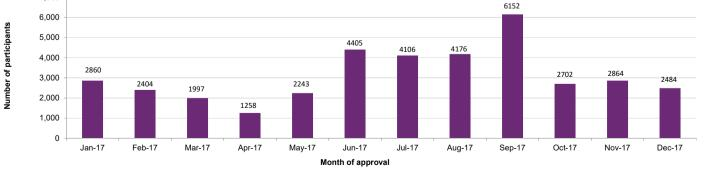
1.5 Culturally and Linguistically Diverse (CALD) status of active participants with an approved plan



1.4 Indigenous status of active participants with an approved plan



2.1 Month of initial plan approval

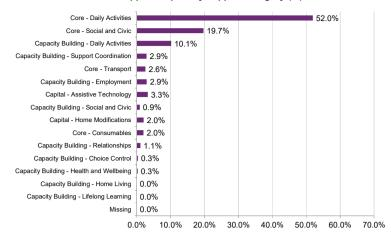




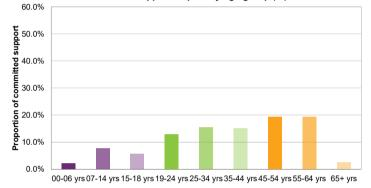
3. Total annualised committed support - most recent approved plans

\$4.2bn is included in the current plans of the 65,596 active participants.

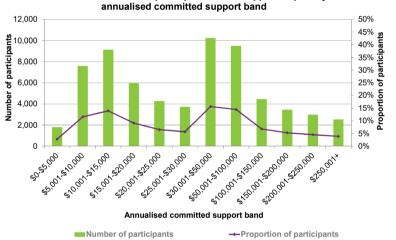
3.1 Total annualised committed support for active participants with an approved plan by support category (%)




3.3 Total annualised committed support for active participants with an approved plan by age group (%)

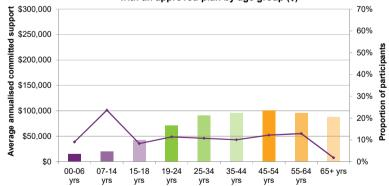


4. Average annualised committed support - most recent approved plans

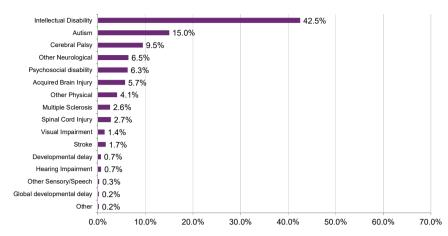


4.1 Distribution of active participants with an approved plan by

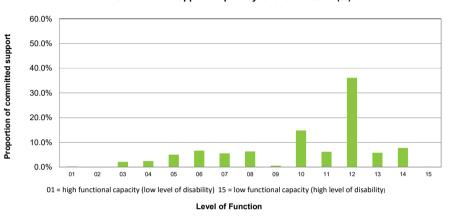


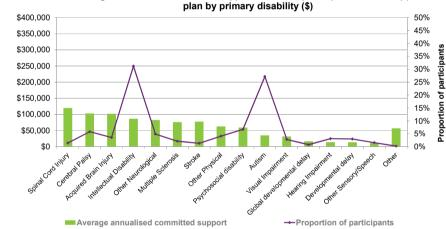


3.2 Total annualised committed support for active participants with an approved plan by primary disability (%)

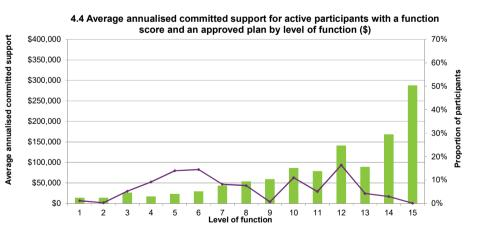


3.4 Total annualised committed support for active participants with an function score and an approved plan by level of function (%)









31 December 2017

Average annualised committed support

Proportion of participants

Average annualised committed support

committed suppor

nualised

ann

Average

Proportion of participants

01 = high functional capacity (low level of disability); 15 = low functional capacity (high level of disability)

5. Providers

5.1 Registered providers as at 31 December 2017 by entity type

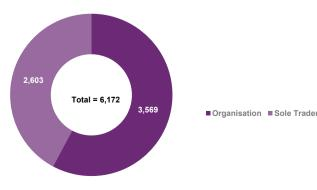


Table 5.2 Registered providers as at 31 December 2017 by registration group

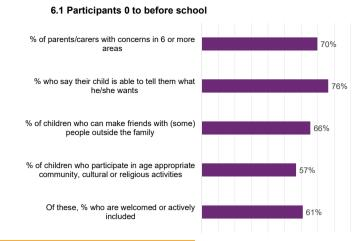
Registration Group	# Providers Registration Group		# Providers
Therapeutic Supports	3,061	Group/Centre Activities	521
Household Tasks	1,611	Plan Management	744
Assist-Travel/Transport	1,213	Community Nursing Care	431
Early Childhood Supports	937	Assistive Equip-Recreation	565
Assist Prod-Pers Care/Safety	952	Daily Tasks/Shared Living	394
Participate Community	679	Comms & Info Equipment	495
Innov Community Participation	764	Custom Prosthetics	433
Home Modification	794	Assist Access/Maintain Employ	321
Personal Mobility Equipment	830	Interpret/Translate	233
Development-Life Skills	642	Specialised Driver Training	227
Ex Phys Pers Training	751	Specialised Disability Accommodation	n 205
Assist-Life Stage, Transition	565	Hearing Equipment	177
Behaviour Support	420	Vision Equipment	196
Assist Personal Activities	589	Spec Support Employ	116
Accommodation/Tenancy	649	Vehicle modifications	115
Support Coordination	510	Specialised Hearing Services	63
Assistive Prod-Household Task	670	Hearing Services	11
Personal Activities High	524	Assistance Animals	9

ndis

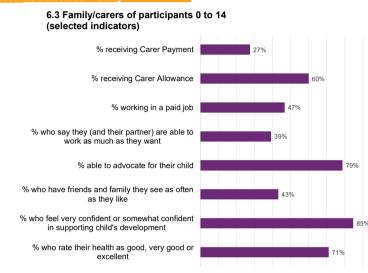
6. Participants and carers outcomes and support packages by participant age group

Baseline measures are collected on participants from the short-form outcomes framework (SFOF) questionnaires during the transition period. Active participants with an initial plan approved during the period 1 July 2016 to 31 December 2017 are included

Age group: birth to end of age 6

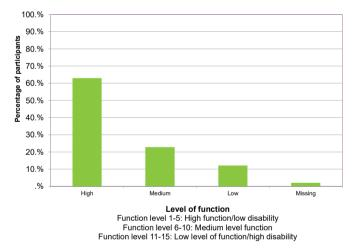


mes - family



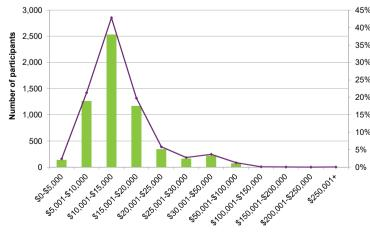
Participant characteristics

6.5 Distribution of active participants with an approved plan by level of function for age 0 - 6 yrs



Support package

6.7 Distribution of active participants with an approved plan by annualised committed support band for age 0 - 6 yrs



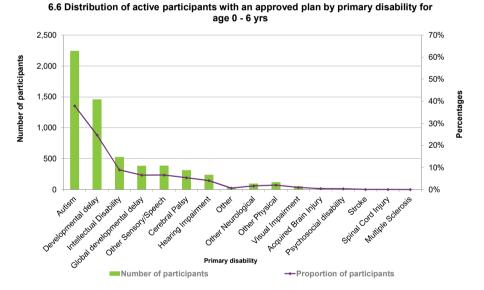
6.2 Description of key participant outcome domains

Outcome statements for children aged 0-6 years (or school entry):

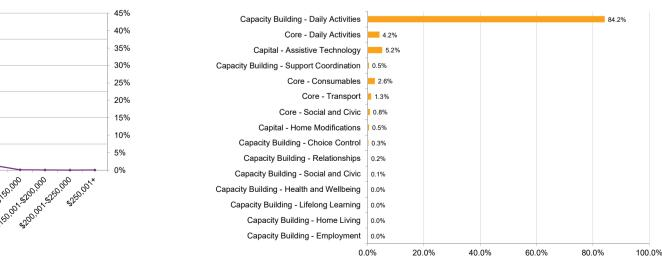
- Children gain functional, developmental and coping skills that are appropriate to their ability and circumstances / specialist services Children show evidence of self-determination in
- 2.
- their everyday lives Children participate meaningfully in family life Children participate meaningfully in community 3 4
- life

6.4 Description of key carer outcome domains

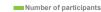
- Outcome statements for families / carers of children with disability aged 0-6 years:
- 1. Families know their rights and advocate effectively for their children
- 2. Families feel supported
- Families are able to gain access to desired services, programs, and activities in their community
 Families help their children develop and learn
- 5. Families enjoy health and wellbeing



6.8 Total annualised committed support for active participants with an approved plan by support category for age 0-6 yrs







-Proportion of participants

ndis

61%

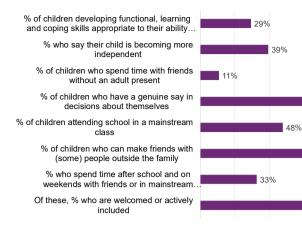
60%

77%

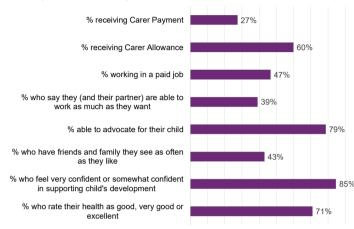
6. Participants and carers outcomes and support packages by participant age group

Age group: age 7 to end of age 14

6.9 Participants starting school age 7 to 14

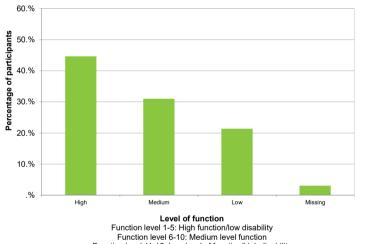


6.11 Family/carers of participants starting school age 0 to 14 (selected indicators)



Participant characteristics

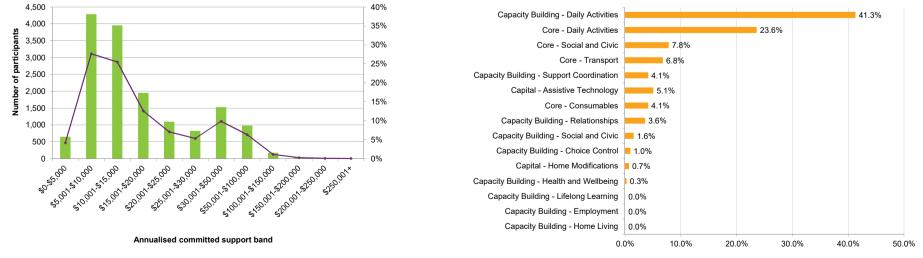
6.13 Distribution of active participants with an approved plan by level of function for age 7 to 14 yrs



Function level 11-15: Low level of function/high disability

Support packages

6.15 Distribution of active participants with an approved plan by annualised committed support band for age 7 to 14 yrs



participants

Number of

6.10 Description of key participant outcome domains

Outcome statements for children aged 7 (or school entry) - 14 years:

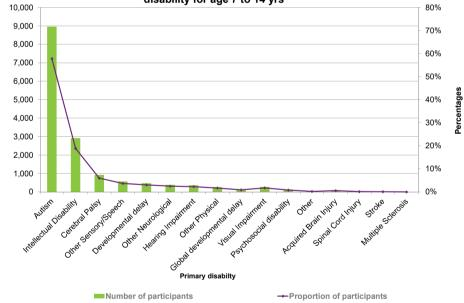
- 1. Children gain functional, developmental and coping skills that are appropriate to their ability and circumstances / specialist services
- 2. Children show evidence of self-determination in their everyday lives
- 3. Children participate meaningfully in family life
- 4. Children participate meaningfully in community life

6.12 Description of key carer outcome domains

Outcome statements for families / carers of children with disability aged 7-14 years:

- 1. Families know their rights and advocate effectively for their children Families feel supported 2.
- 3. Families are able to gain access to desired services, programs, and activities in their community
- Families help their children develop and learn 4. 5. Families enjoy health and wellbeing

6.14 Distribution of active participants with an approved plan by primary disability for age 7 to 14 yrs



6.16 Total annualised committed support for active participants with an approved plan by support category for age 7 to 14 yrs



Number of participants

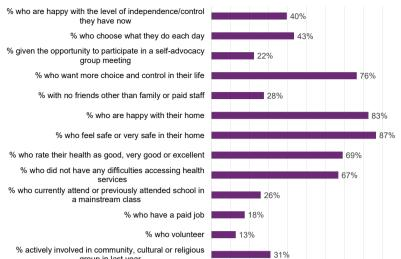
--Proportion of participants



6. Participants and carers outcomes and support packages by participant age group

Age group: age 15 to age 24

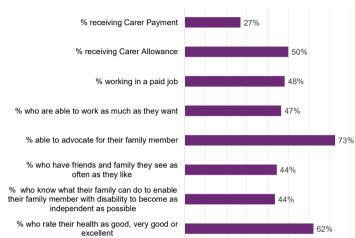
6.17 Participants 15 to 24 (selected indicators)



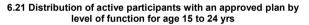
group in last year

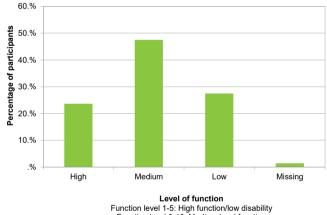
Baseline

6.19 Family/carers of participants 15 to 24 (selected indicators)



Participant characteristics





Function level 1-5: High function/low disability Function level 6-10: Medium level function Function level 11-15: Low level of function/high disability

Support package

6.23 Distribution of active participants with an approved plan by annualised committed support band for age 15 to 24 yrs

6.18 Description of key participant outcome domains

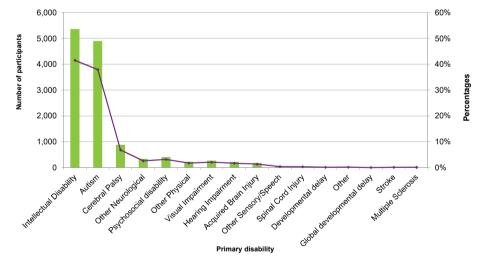
The adult framework consists of 8 partici domains:	pant
1. Choice and control 2. Daily living activities	
3. Relationships 4. Home	

- 5. Health and wellbeing
- 6. Lifelong learning
- 7. Work 8. Social, community and civic participation
- 6.20 Description of key carer outcome domains

Outcome statements for families / carers of participants aged 15-24 years:

- Families know their rights and advocate effectively for their young person with disability
 Families have the support they need to care
- 3. Families are able to gain access to desired services, programs, and activities in their
- community 4. Families help their young person become
- independent
- 5. Families enjoy health and wellbeing

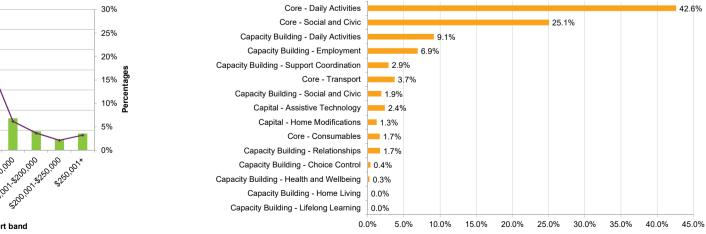
6.22 Distribution of active participants with an approved plan by primary disability for age 15 to 24 yrs

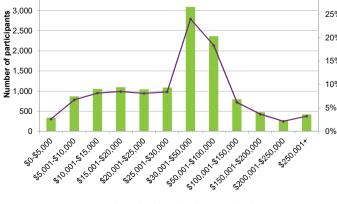


Number of participants

-Proportion of participants

6.24 Total annualised committed support for active participants with an approved plan by support category for age 15 to 24 yrs





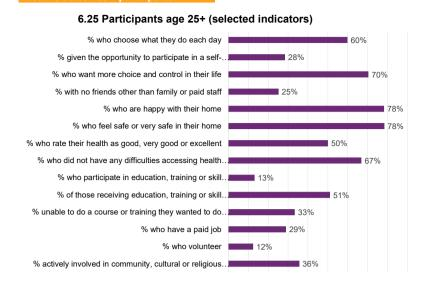
Annualised committed support band

Number of participants

-Proportion of participants

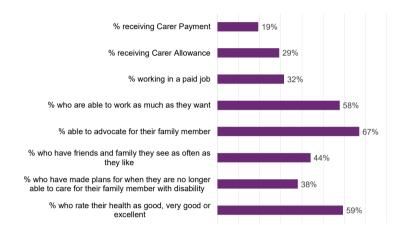
6. Participants and carers outcomes and support packages by participant age group

Age group: age 25+

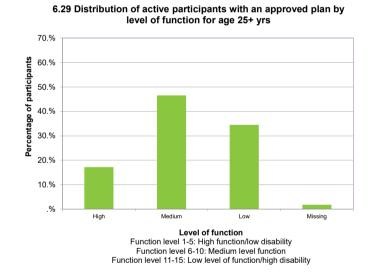


Baseline outcomes - family

6.27 Family/carers of participants age 25+ (selected indicators)

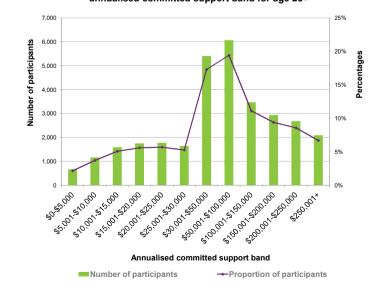


Participant characteristics





6.31 Distribution of active participants with an approved plan by annualised committed support band for age 25+



6.26 Description of key participant outcome domains

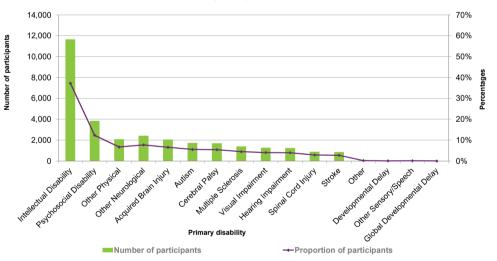


6.28 Description of key carer outcome domains

The adult framework consists of 5 family / carer domains:

- 1. Families know their rights and advocate effectively for their family member with disability
- 2. Families have the support they need to care
- 3. Families are able to gain access to desired
- services, programs, and activities in their community
- 4. Families have succession plans5. Families enjoy health and wellbeing

6.30 Distribution of active participants with an approved plan by primary disability for age 25+ yrs



6.32 Total annualised committed support for active participants with an approved plan by support category for age 25+

