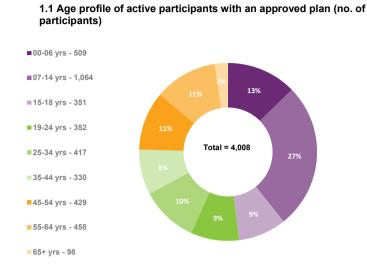
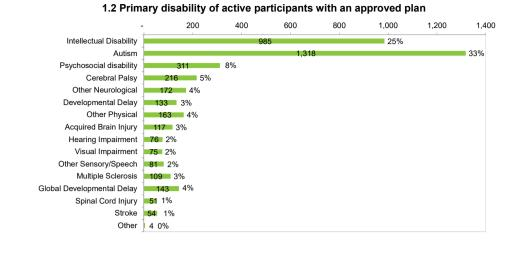


31 March 2018

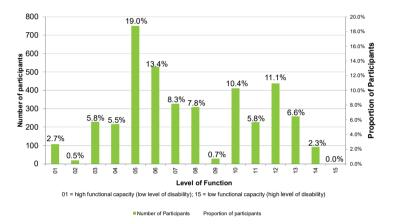
1. Participant characteristics



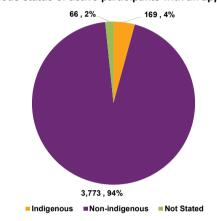


Number of participants Proportion of participants

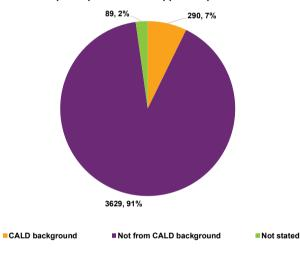
1.3 The level of function of active participants with an approved plan



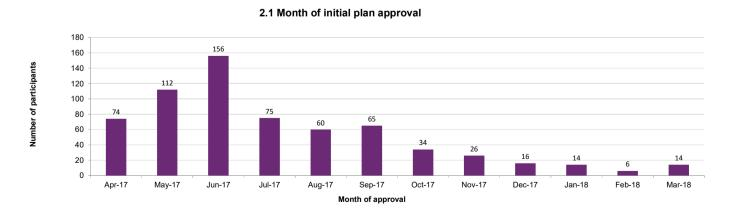
1.4 Indigenous status of active participants with an approved plan



1.5 Culturally and Linguistically Diverse (CALD) status of active participants with an approved plan



2. Plan approvals



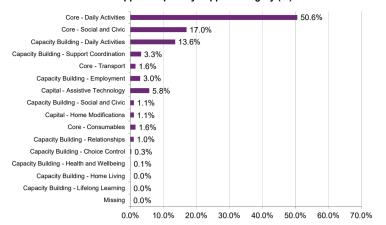
ndis

WA Public Dashboard

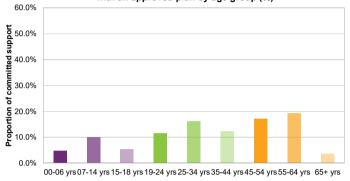
3. Total annualised committed support - most recent approved plans



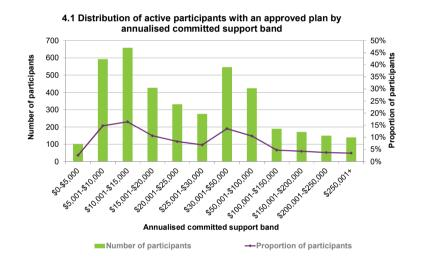
3.1 Total annualised committed support for active participants with an approved plan by support category (%)



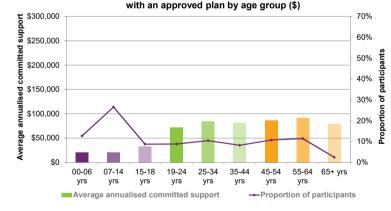
3.3 Total annualised committed support for active participants with an approved plan by age group (%)



4. Average annualised committed support - most recent approved plans

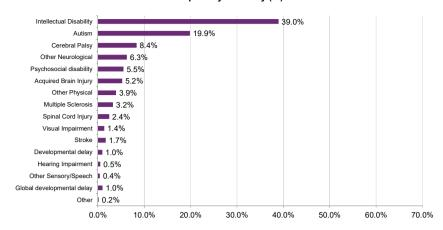


4.3 Average annualised committed support for active participants

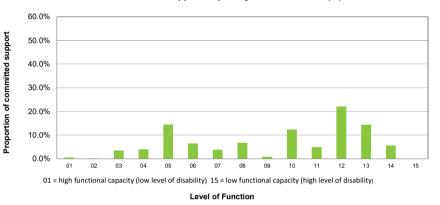


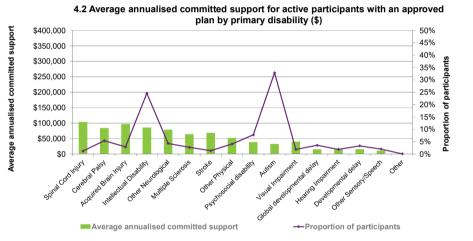


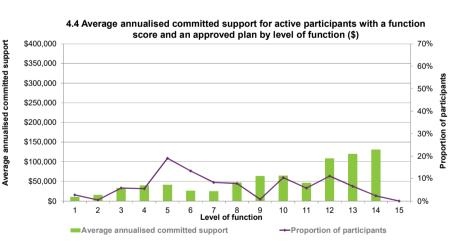
3.2 Total annualised committed support for active participants with an approved plan by primary disability (%)



3.4 Total annualised committed support for active participants with an function score and an approved plan by level of function (%)







01 = high functional capacity (low level of disability); 15 = low functional capacity (high level of disability)

5.1 Registered providers as at 31 December 2017 by entity type

205 Total = 1,012 B07 Organisation = Sole Trader

Table 5.2 Registered providers as at 31 December 2017 by registration group

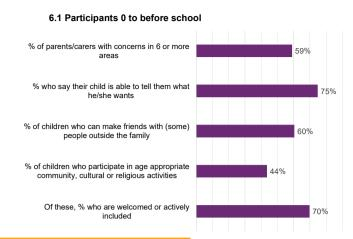
Registration Group	# Providers Registration Group		# Providers
Therapeutic Supports	232	Group/Centre Activities	72
Household Tasks	167	Plan Management	40
Assist-Travel/Transport	163	Community Nursing Care	68
Early Childhood Supports	98	Assistive Equip-Recreation	167
Assist Prod-Pers Care/Safety	310	Comms & Info Equipment	119
Innov Community Participation	107	Daily Tasks/Shared Living	74
Home Modification	123	Custom Prosthetics	86
Participate Community	111	Assist Access/Maintain Employ	61
Personal Mobility Equipment	234	Interpret/Translate	52
Development-Life Skills	101	Specialised Disability Accommodation	22
Ex Phys Pers Training	81	Specialised Driver Training	56
Assist-Life Stage, Transition	96	Vision Equipment	50
Behaviour Support	93	Hearing Equipment	49
Assist Personal Activities	90	Spec Support Employ	22
Accommodation/Tenancy	95	Vehicle modifications	33
Support Coordination	63	Specialised Hearing Services	17
Assistive Prod-Household Task	130	Hearing Services	8
Personal Activities High	86	Assistance Animals	2

ndis

6. Participants and carers outcomes and support packages by participant age group

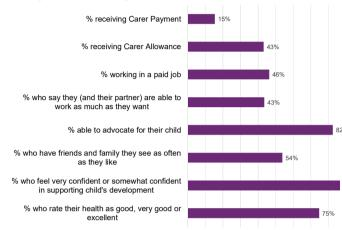
Baseline measures are collected on participants from the short-form outcomes framework (SFOF) questionnaires during the transition period. Active participants with an initial plan approved during the period 1 July 2016 to 31 March 2018 are included.

Age group: birth to end of age 6



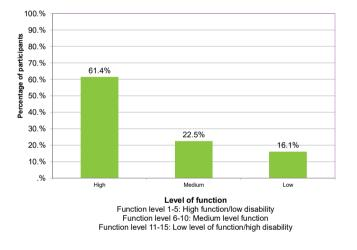
Baseline outcomes - family

6.3 Family/carers of participants 0 to 14 (selected indicators)



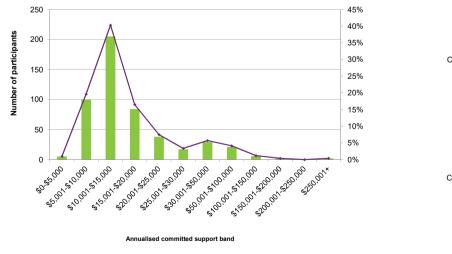
Participant characteristics

6.5 Distribution of active participants with an approved plan by level of function for age 0 - 6 yrs



Support package

6.7 Distribution of active participants with an approved plan by annualised committed support band for age 0 - 6 yrs



6.2 Description of key participant outcome domains

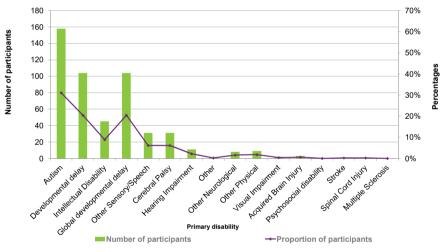
Outcome statements for children aged 0-6 years (or school entry):

- 1. Children gain functional, developmental and coping skills that are appropriate to their ability and circumstances / specialist services
- 2. Children show evidence of self-determination in their everyday lives
- Children participate meaningfully in family life
 Children participate meaningfully in community life

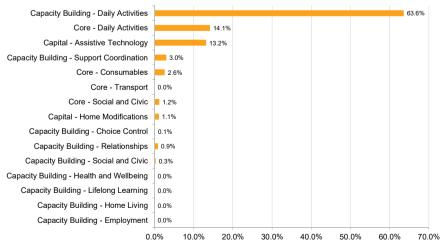
6.4 Description of key carer outcome domains

- Outcome statements for families / carers of children with disability aged 0-6 years:
- 1. Families know their rights and advocate effectively for their children
- 2. Families feel supported
- Families are able to gain access to desired services, programs, and activities in their community
 Families help their children develop and learn
- 4. Families help their children develop and 5. Families enjoy health and wellbeing

6.6 Distribution of active participants with an approved plan by primary disability for age 0 - 6 yrs



6.8 Total annualised committed support for active participants with an approved plan by support category for age 0-6 yrs





---Proportion of participants

ndis

6. Participants and carers outcomes and support packages by participant age group

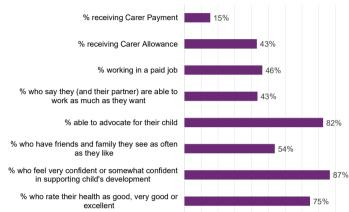
Age group: age 7 to end of age 14 Baseline outcomes - participants

6.9 Participants starting school age 7 to 14



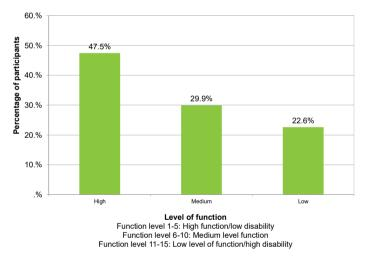
Baseline outcomes - family

6.11 Family/carers of participants starting school age 0 to 14 (selected indicators)



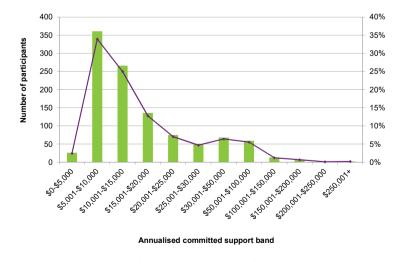
Participant characteristics

6.13 Distribution of active participants with an approved plan by level of function for age 7 to 14 yrs



Support packages

6.15 Distribution of active participants with an approved plan by annualised committed support band for age 7 to 14 yrs



6.10 Description of key participant outcome domains

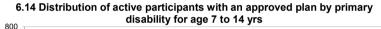
Outcome statements for children aged 7 (or school entry) - 14 years:

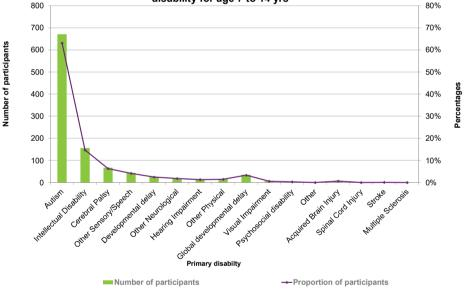
- 1. Children gain functional, developmental and coping skills that are appropriate to their ability and circumstances / specialist services
- 2. Children show evidence of self-determination in their everyday lives
- 3. Children participate meaningfully in family life
- 4. Children participate meaningfully in community life

6.12 Description of key carer outcome domains

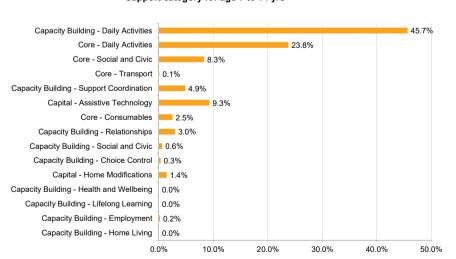
Outcome statements for families / carers of children with disability aged 7-14 years:

- 1. Families know their rights and advocate effectively for their children
- 2. Families feel supported
- Families are able to gain access to desired services, programs, and activities in their community
- Families help their children develop and learn
 Families enjoy health and wellbeing





6.16 Total annualised committed support for active participants with an approved plan by support category for age 7 to 14 yrs



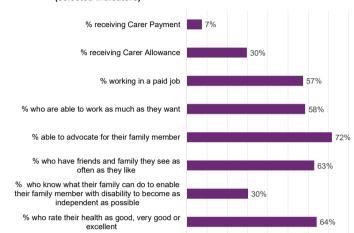
■ Number of participants → Proportion of participants

6. Participants and carers outcomes and support packages by participant age group

Age group: age 15 to age 24

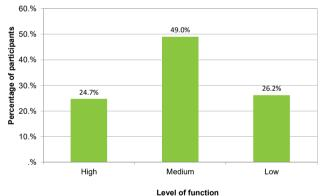


6.19 Family/carers of participants 15 to 24 (selected indicators)



Participant characteristics

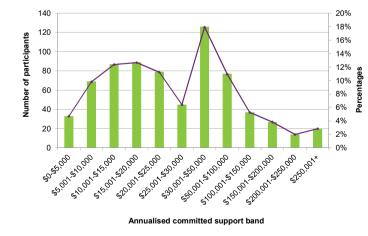
6.21 Distribution of active participants with an approved plan by level of function for age 15 to 24 yrs



Level of function Function level 1-5: High function/low disability Function level 6-10: Medium level function Function level 11-15: Low level of function/high disability

Support package

6.23 Distribution of active participants with an approved plan by annualised committed support band for age 15 to 24 yrs



6.18 Description of key participant outcome domains

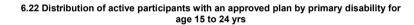
The adult framework consists of 8 participant domains:	

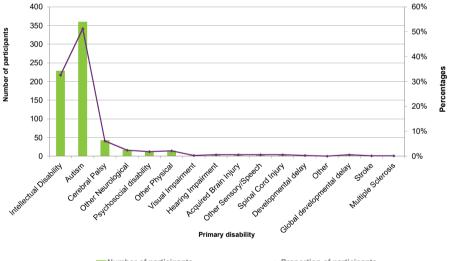
- 1. Choice and control 2. Daily living activities
- 3. Relationships
- 4. Home 5. Health and wellbeing
- 6. Lifelong learning
- 7. Work 8. Social, community and civic participation

6.20 Description of key carer outcome domains

Outcome statements for families / carers of participants aged 15-24 years:

- 1. Families know their rights and advocate effectively for their young person with disability
- 2. Families have the support they need to care
- 3. Families are able to gain access to desired services, programs, and activities in their community
- 4. Families help their young person become independent
- 5. Families enjoy health and wellbeing

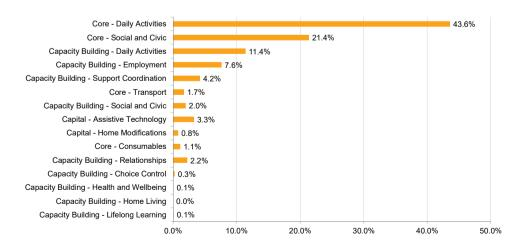




Number of participants

Proportion of participants

6.24 Total annualised committed support for active participants with an approved plan by support category for age 15 to 24 yrs







6. Participants and carers outcomes and support packages by participant age group

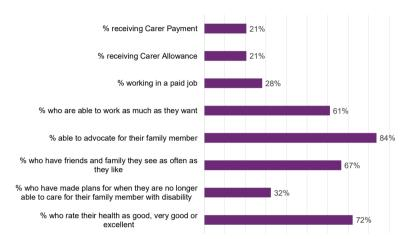
Age group: age 25+

6.25 Participants age 25+ (selected indicators)

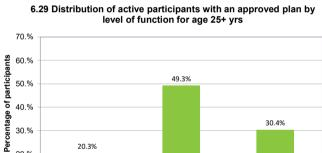



Baseline outcomes - family

6.27 Family/carers of participants age 25+ (selected indicators)



Participant characteristics

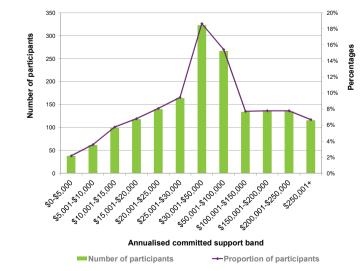




Function level 11-15: Low level of function/high disability



6.31 Distribution of active participants with an approved plan by annualised committed support band for age 25+



6.26 Description of key participant outcome domains

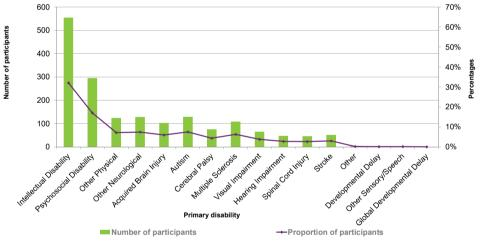


6.28 Description of key carer outcome domains

The adult framework consists of 5 family / carer domains:

- 1. Families know their rights and advocate
- effectively for their family member with disability 2. Families have the support they need to care 3. Families are able to gain access to desired
- services, programs, and activities in their
- community
- 4. Families have succession plans 5. Families enjoy health and wellbeing
- 6.30 Distribution of active participants with an approved plan by primary disability for

age 25+ yrs



6.32 Total annualised committed support for active participants with an approved plan by support category for age 25+

