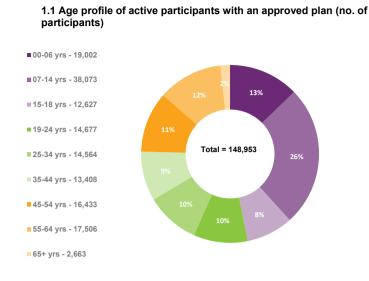
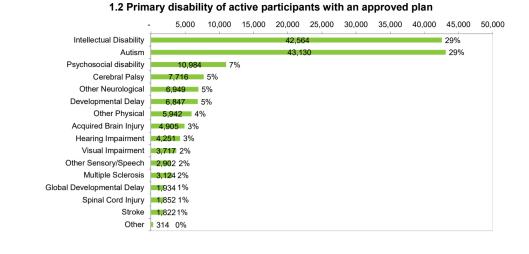


31 March 2018

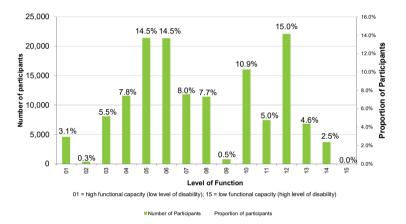
#### 1. Participant characteristics



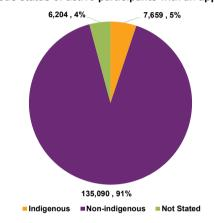


Number of participants Proportion of participants

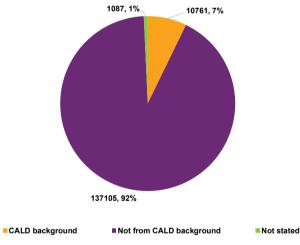
1.3 The level of function of active participants with an approved plan



1.4 Indigenous status of active participants with an approved plan



#### 1.5 Culturally and Linguistically Diverse (CALD) status of active participants with an approved plan



#### 2. Plan approvals





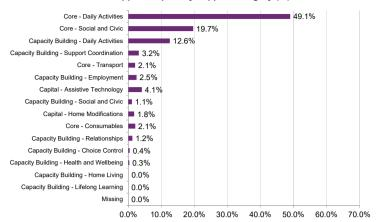


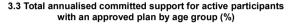
#### National Public Dashboard

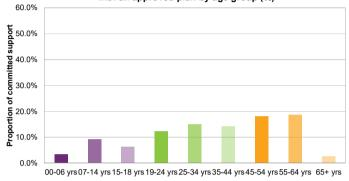
#### 3. Total annualised committed support - most recent approved plans

#### \$8.5bn is included in the current plans of the 148,953 active participants.

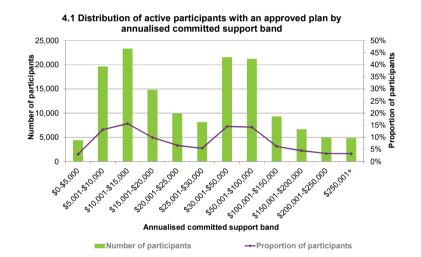
3.1 Total annualised committed support for active participants with an approved plan by support category (%)



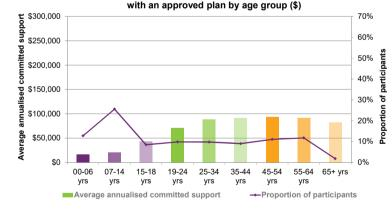




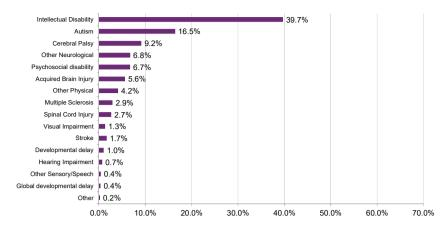
#### 4. Average annualised committed support - most recent approved plans



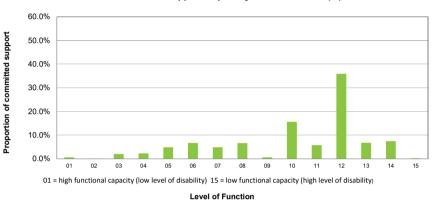
4.3 Average annualised committed support for active participants

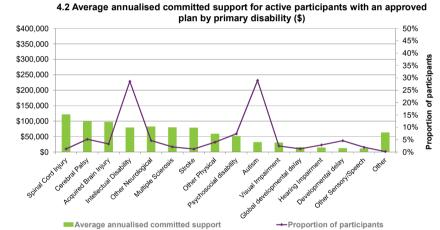


3.2 Total annualised committed support for active participants with an approved plan by primary disability (%)



3.4 Total annualised committed support for active participants with an function score and an approved plan by level of function (%)

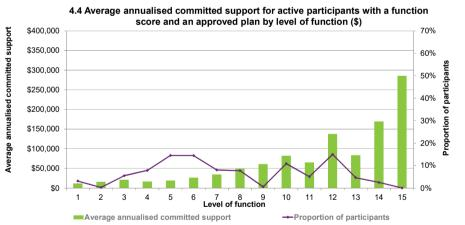




committed support

Average annualised





01 = high functional capacity (low level of disability); 15 = low functional capacity (high level of disability)

#### 5.1 Registered providers as at 31 December 2017 by entity type

# 6,175 Total = 14,271 8,096 ■ Organisation = Sole Trader

#### Table 5.2 Registered providers as at 31 December 2017 by registration group

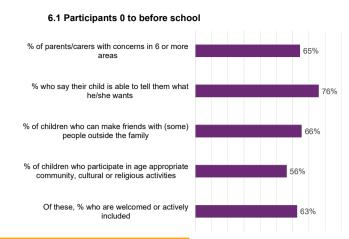
Registration Group	# Providers Registration Group		# Providers
Therapeutic Supports	7,161	Group/Centre Activities	1,364
Household Tasks	3,782	Plan Management	1,286
Assist-Travel/Transport	2,935	Community Nursing Care	1,211
Early Childhood Supports	2,513	Assistive Equip-Recreation	1,164
Assist Prod-Pers Care/Safety	2,036	Comms & Info Equipment	1,039
Innov Community Participation	1,982	Daily Tasks/Shared Living	1,038
Home Modification	1,829	Custom Prosthetics	969
Participate Community	1,766	Assist Access/Maintain Employ	655
Personal Mobility Equipment	1,736	Interpret/Translate	651
Development-Life Skills	1,632	Specialised Disability Accommodation	535
Ex Phys Pers Training	1,621	Specialised Driver Training	496
Assist-Life Stage, Transition	1,563	Vision Equipment	394
Behaviour Support	1,528	Hearing Equipment	392
Assist Personal Activities	1,523	Spec Support Employ	269
Accommodation/Tenancy	1,505	Vehicle modifications	254
Support Coordination	1,468	Specialised Hearing Services	163
Assistive Prod-Household Task	1,465	Hearing Services	40
Personal Activities High	1,366	Assistance Animals	21

ndis

#### 6. Participants and carers outcomes and support packages by participant age group

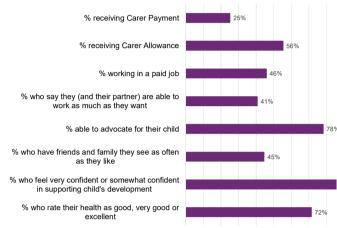
Baseline measures are collected on participants from the short-form outcomes framework (SFOF) questionnaires during the transition period. Active participants with an initial plan approved during the period 1 July 2016 to 31 March 2018 are included.

#### Age group: birth to end of age 6



#### Baseline outcomes - family

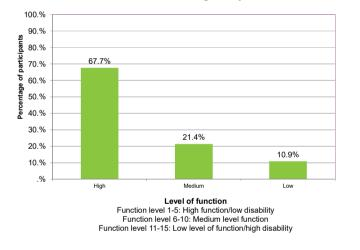
6.3 Family/carers of participants 0 to 14 (selected indicators)



#### Participant characteristics

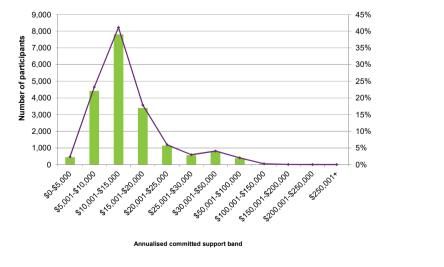
6.5 Distribution of active participants with an approved plan by level of function for age 0 - 6 yrs

86%



#### Support package

6.7 Distribution of active participants with an approved plan by annualised committed support band for age 0 - 6 yrs



#### 6.2 Description of key participant outcome domains

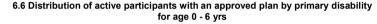
### Outcome statements for children aged 0-6 years (or school entry):

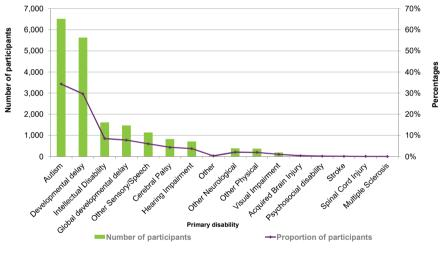
- 1. Children gain functional, developmental and coping skills that are appropriate to their ability and circumstances / specialist services
- 2. Children show evidence of self-determination in their everyday lives
- Children participate meaningfully in family life
  Children participate meaningfully in community life

#### 6.4 Description of key carer outcome domains

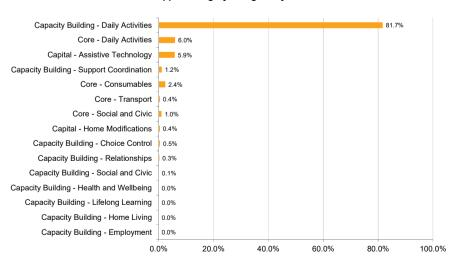
### Outcome statements for families / carers of children with disability aged 0-6 years:

- 1. Families know their rights and advocate effectively for their children
- 2. Families feel supported
- Families are able to gain access to desired services, programs, and activities in their community
   Families help their children develop and learn
- 4. Families help their children develop and 5. Families enjoy health and wellbeing





6.8 Total annualised committed support for active participants with an approved plan by support category for age 0-6 yrs



Number of participants

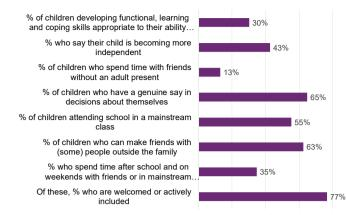
---Proportion of participants

ndis

6. Participants and carers outcomes and support packages by participant age group

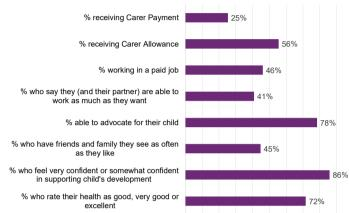
#### Age group: age 7 to end of age 14 Baseline outcomes - participants

#### 6.9 Participants starting school age 7 to 14



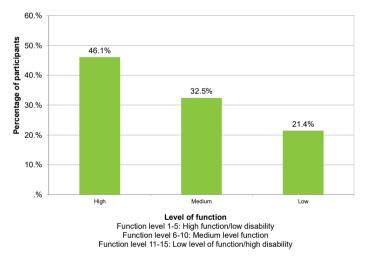
#### Baseline outcomes - family

6.11 Family/carers of participants starting school age 0 to 14 (selected indicators)



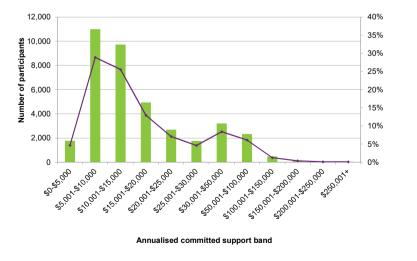
#### Participant characteristics

6.13 Distribution of active participants with an approved plan by level of function for age 7 to 14 yrs



#### Support packages

6.15 Distribution of active participants with an approved plan by annualised committed support band for age 7 to 14 yrs



#### 6.10 Description of key participant outcome domains

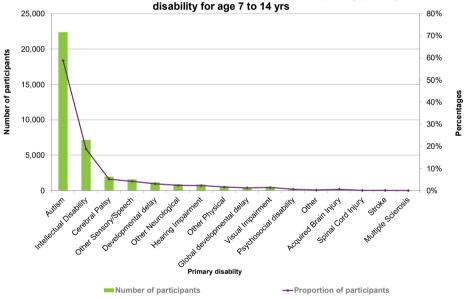
### Outcome statements for children aged 7 (or school entry) - 14 years:

- 1. Children gain functional, developmental and coping skills that are appropriate to their ability and circumstances / specialist services
- 2. Children show evidence of self-determination in their everyday lives
- 3. Children participate meaningfully in family life
- 4. Children participate meaningfully in community life

#### 6.12 Description of key carer outcome domains

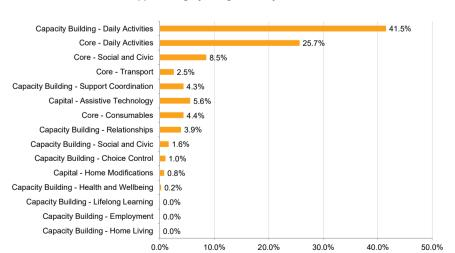
Outcome statements for families / carers of children with disability aged 7-14 years:

- 1. Families know their rights and advocate effectively for their children
- 2. Families feel supported
- Families are able to gain access to desired services, programs, and activities in their community
- Families help their children develop and learn
  Families enjoy health and wellbeing



6.14 Distribution of active participants with an approved plan by primary

#### 6.16 Total annualised committed support for active participants with an approved plan by support category for age 7 to 14 yrs



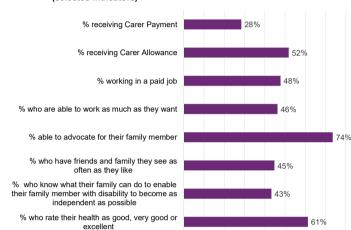
■ Number of participants → Proportion of participants

6. Participants and carers outcomes and support packages by participant age group

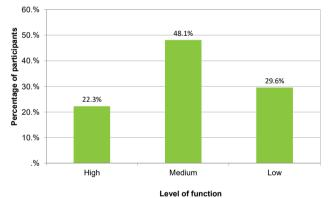
### Age group: age 15 to age 24



#### 6.19 Family/carers of participants 15 to 24 (selected indicators)



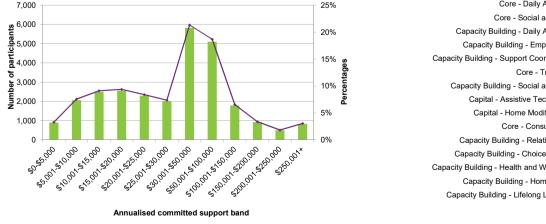
6.21 Distribution of active participants with an approved plan by level of function for age 15 to 24 yrs



Level of function Function level 1-5: High function/low disability Function level 6-10: Medium level function Function level 11-15: Low level of function/high disability

#### Support package

6.23 Distribution of active participants with an approved plan by annualised committed support band for age 15 to 24 yrs



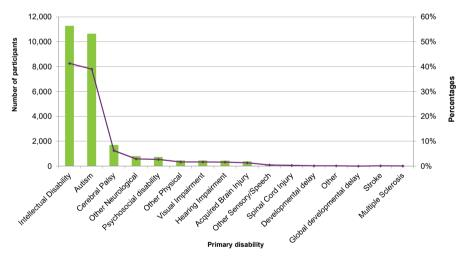
#### 6.18 Description of key participant outcome domains

- The adult framework consists of 8 participant domains:
- 1. Choice and control 2. Daily living activities
- 3. Relationships
- 4. Home 5. Health and wellbeing
- 6. Lifelong learning
- 7. Work 8. Social, community and civic participation

#### 6.20 Description of key carer outcome domains

## Outcome statements for families / carers of participants aged 15-24 years:

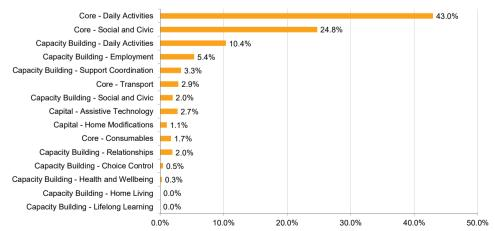
- 1. Families know their rights and advocate effectively for their young person with disability
- 2. Families have the support they need to care 3. Families are able to gain access to desired services, programs, and activities in their
- community
- 4. Families help their young person become independent
- 5. Families enjoy health and wellbeing



#### 6.22 Distribution of active participants with an approved plan by primary disability for age 15 to 24 yrs

--- Proportion of participants

6.24 Total annualised committed support for active participants with an approved plan by support category for age 15 to 24 yrs





Number of participants

6. Participants and carers outcomes and support packages by participant age group

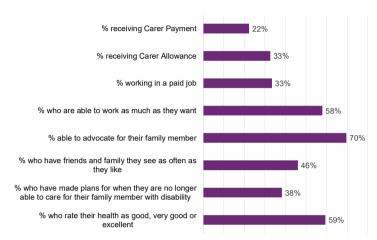
#### Age group: age 25+

#### 6.25 Participants age 25+ (selected indicators)



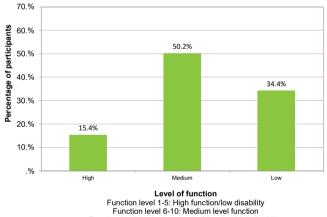
#### Baseline outcomes - family

6.27 Family/carers of participants age 25+ (selected indicators)



#### Participant characteristics

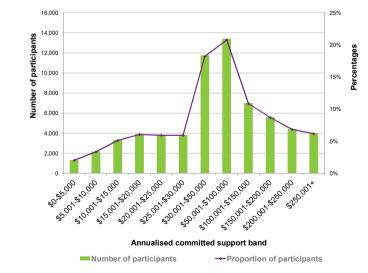
6.29 Distribution of active participants with an approved plan by level of function for age 25+ yrs



Function level 11-15: Low level of function/high disability



6.31 Distribution of active participants with an approved plan by annualised committed support band for age 25+



#### 6.26 Description of key participant outcome domains

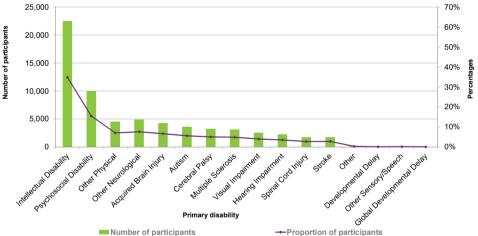


#### 6.28 Description of key carer outcome domains

#### The adult framework consists of 5 family / carer domains:

- 1. Families know their rights and advocate
- effectively for their family member with disability 2. Families have the support they need to care 3. Families are able to gain access to desired
- services, programs, and activities in their
- community
- 4. Families have succession plans 5. Families enjoy health and wellbeing

#### 6.30 Distribution of active participants with an approved plan by primary disability for age 25+ yrs



6.32 Total annualised committed support for active participants with an approved plan by support category for age 25+

