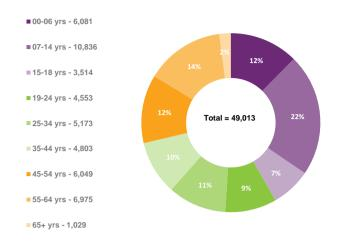


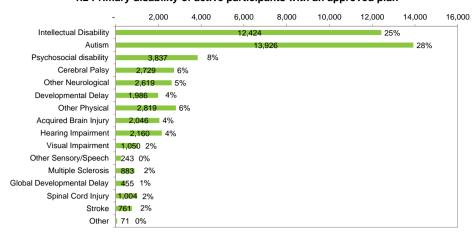
30 June 2019

### 1. Participant characteristics

#### 1.1 Age profile of active participants with an approved plan (no. of participants)

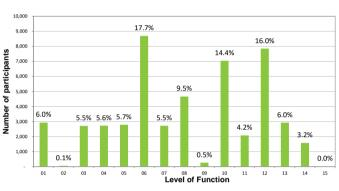


### 1.2 Primary disability of active participants with an approved plan



Number of participants

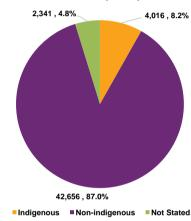
#### 1.3 The level of function of active participants with an approved plan



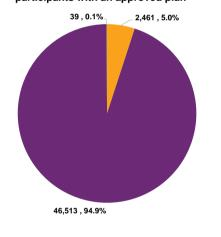
01 = high functional capacity (low level of disability); 15 = low functional capacity (high level of disability)

■ Number of Participants

### 1.4 Indigenous status of active participants with an approved plan



# 1.5 Culturally and Linguistically Diverse (CALD) status of active participants with an approved plan



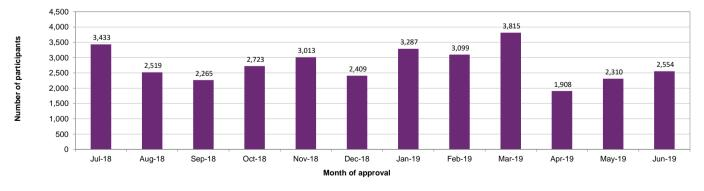
CALD background

■ Not from CALD background

Not stated

## 2. Plan approvals

## 2.1 Month of initial plan approval



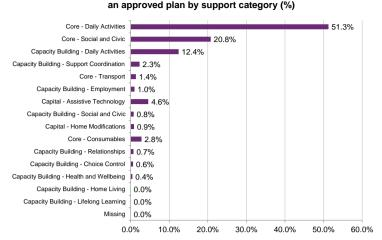


# ndis

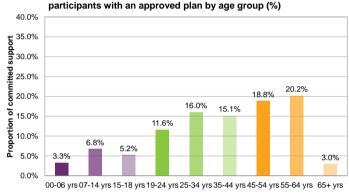
#### 3. Total annualised committed supports - most recent approved plans

\$4.0bn is included in the current plans of the 49,013 active participants.

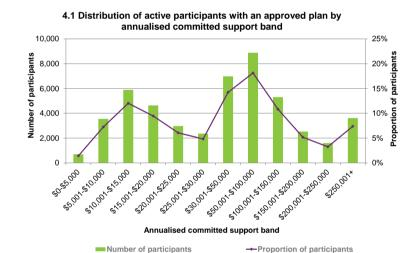
## 3.1 Total annualised committed supports for active participants with



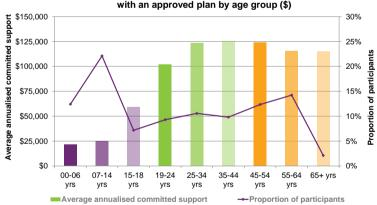
### 3.3 Total annualised committed supports for active



# 4. Average annualised committed supports - most recent approved plans

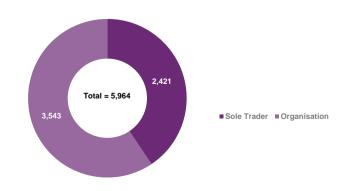


## 4.3 Average annualised committed supports for active participants

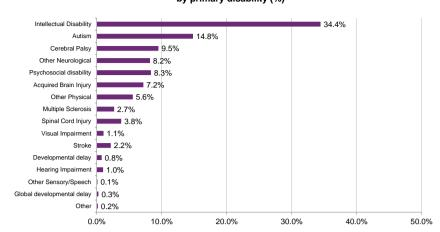


### 5. Providers

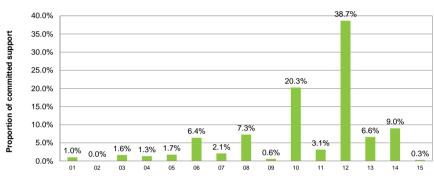
## 5.1 Registered providers as at 30 June 2019 by entity type



# 3.2 Total annualised committed supports for active participants with an approved plan by primary disability (%)



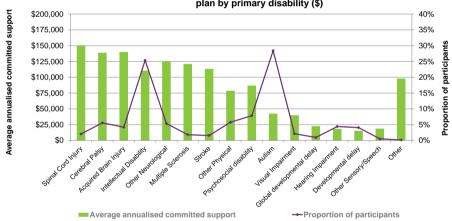
# 3.4 Total annualised committed supports for active participants with a function score and an approved plan by level of function (%)



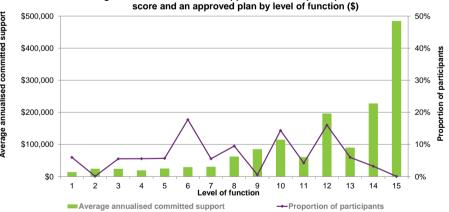
01 = high functional capacity (low level of disability) 15 = low functional capacity (high level of disability)

Level of Function

4.2 Average annualised committed supports for active participants with an approved plan by primary disability (\$)



4.4 Average annualised committed supports for active participants with a function



01 = high functional capacity (low level of disability); 15 = low functional capacity (high level of disability

Table 5.2 Registered providers as at 30 June 2019 by registration group

egistration Group	# Providers Registration Group		# Providers
Therapeutic Supports	1,991	Community Nursing Care	366
Household Tasks	1,599	Personal Activities High	408
Assist-Travel/Transport	1,115	Assistive Equip-Recreation	642
Innov Community Participation	1,001	Plan Management	359
Assist Prod-Pers Care/Safety	1,108	Daily Tasks/Shared Living	421
Early Childhood Supports	1,027	Comms & Info Equipment	468
Home Modification	770	Custom Prosthetics	307
Participate Community	603	Interpret/Translate	131
Personal Mobility Equipment	776	Specialised Disability Accommodation	278
Ex Phys Pers Training	741	Assist Access/Maintain Employ	69
Development-Life Skills	551	Vision Equipment	193
Assist-Life Stage, Transition	603	Specialised Driver Training	114
Accommodation/Tenancy	604	Hearing Equipment	137
Assistive Prod-Household Task	695	Vehicle modifications	113
Assist Personal Activities	572	Spec Support Employ	28
Support Coordination	667	Specialised Hearing Services	12
Behaviour Support	769	Hearing Services	5
Group/Centre Activities	451	Assistance Animals	3

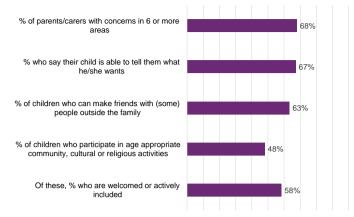


#### 6. Participants and carers outcomes and support packages by participant age group

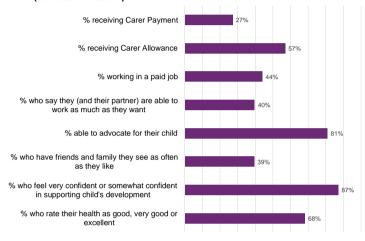
Baseline measures (i.e. on scheme entry) are collected on participants from the short-form outcomes framework (SFOF) questionnaires during the transition period. Active participants with an initial plan approved during the period 1 July 2016 to 30 June 2019 are included.

Age group: birth to end of age 6

#### 6.1 Participants 0 to before school

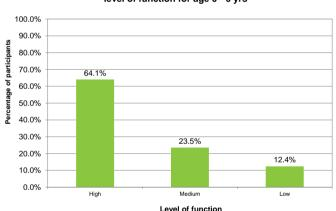


#### 6.3 Family/carers of participants 0 to 14 (selected indicators)



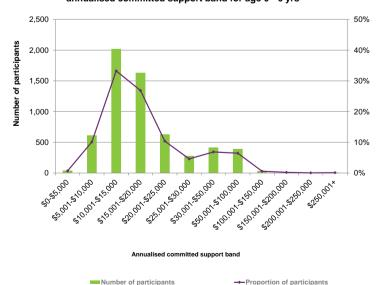
### Participant characteristics

#### 6.5 Distribution of active participants with an approved plan by level of function for age 0 - 6 yrs



**Level of function**Function level 1-5: High function/low disability
Function level 6-10: Medium level function Function level 11-15: Low level of function/high disability

#### 6.7 Distribution of active participants with an approved plan by annualised committed support band for age 0 - 6 yrs



### 6.2 Description of key participant outcome domains

30 June 2019

Outcome statements for children aged 0-6 years (or school entry):

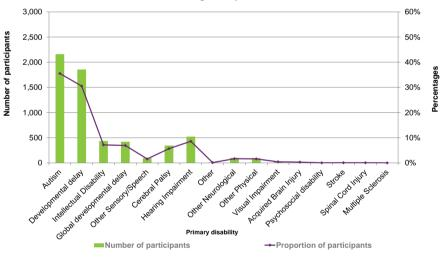
- Children gain functional, developmental and coping skills that are appropriate to their ability and circumstances / specialist services
- 2. Children show evidence of self-determination in their everyday lives Children participate meaningfully in family life
- Children participate meaningfully in community

### 6.4 Description of key carer outcome domains

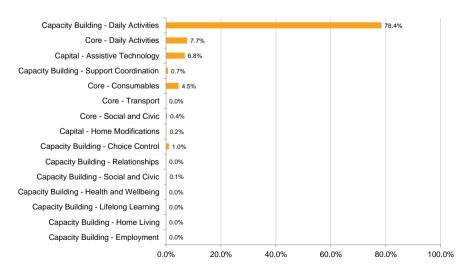
Outcome statements for families / carers of children with disability aged 0-6 years:

- 1. Families know their rights and advocate effectively for their children
- 2. Families feel supported
- Families are able to gain access to desired services, programs, and activities in their community
   Families help their children develop and learn
- 5. Families enjoy health and wellbeing

#### 6.6 Distribution of active participants with an approved plan by primary disability for age 0 - 6 yrs



#### 6.8 Total annualised committed supports for active participants with an approved plan by support category for age 0-6 yrs



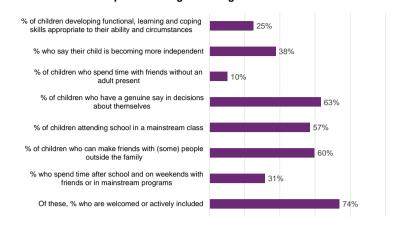
**QLD Public Dashboard** 



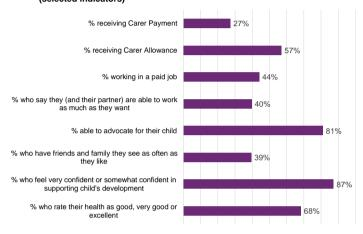
6. Participants and carers outcomes and support packages by participant age group

### ge group: age 7 to end of age 14

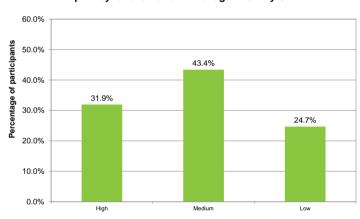
#### 6.9 Participants starting school age 7 to 14



#### 6.11 Family/carers of participants 0 to 14 (selected indicators)



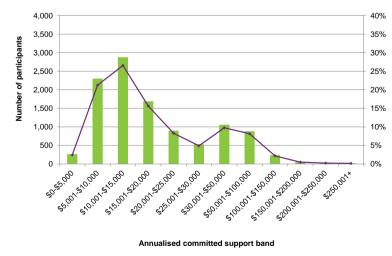
#### 6.13 Distribution of active participants with an approved plan by level of function for age 7 to 14 yrs



Level of function Function level 1-5: High function/low disability Function level 6-10: Medium level function Function level 11-15: Low level of function/high disability

## Support package

#### 6.15 Distribution of active participants with an approved plan by annualised committed support band for age 7 to 14 yrs



Number of participants

-Proportion of participants

### 6.10 Description of key participant outcome domains

30 June 2019

Outcome statements for children aged 7 (or school entry) - 14 years:

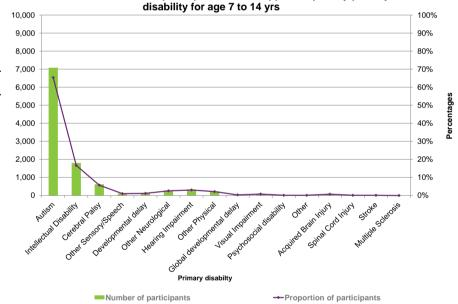
- Children gain functional, developmental and coping skills that are appropriate to their ability and circumstances / specialist services
- 2. Children show evidence of self-determination in their everyday lives
- 3. Children participate meaningfully in family life
- 4. Children participate meaningfully in community

#### 6.12 Description of key carer outcome domains

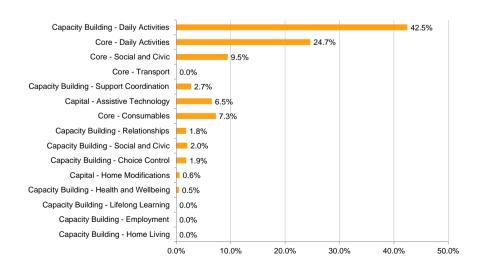
Outcome statements for families / carers of children with disability aged 7-14 years:

- Families know their rights and advocate effectively
- for their children
- Families feel supported
  Families are able to gain access to desired services, programs, and activities in their
- community
  Families help their children develop and learn
- Families enjoy health and wellbeing

## 6.14 Distribution of active participants with an approved plan by primary



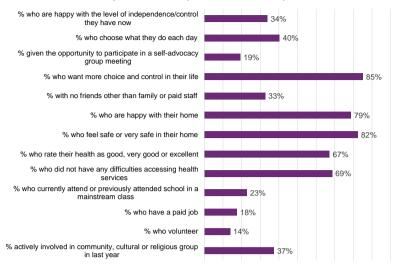
#### 6.16 Total annualised committed supports for active participants with an approved plan by support category for age 7 to 14 yrs



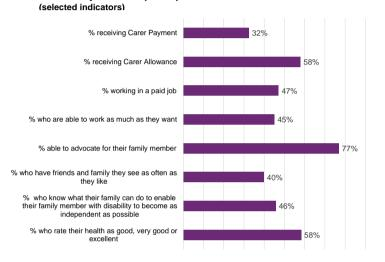


6. Participants and carers outcomes and support packages by participant age group

#### 6.17 Participants 15 to 24 (selected indicators)

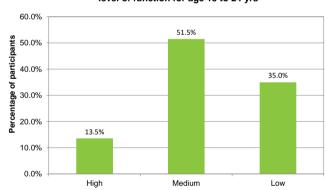


## 6.19 Family/carers of participants 15 to 24



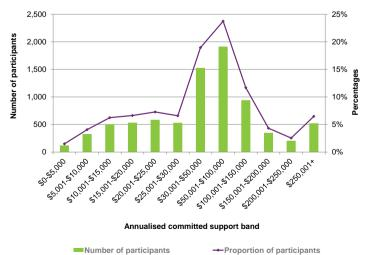
### Participant characteristics

# 6.21 Distribution of active participants with an approved plan by level of function for age 15 to 24 yrs



Level of function
Function level 1-5: High function/low disability
Function level 6-10: Medium level function Function level 11-15: Low level of function/high disability

#### 6.23 Distribution of active participants with an approved plan by annualised committed support band for age 15 to 24 yrs



→ Proportion of participants

#### 6.18 Description of key participant outcome domains

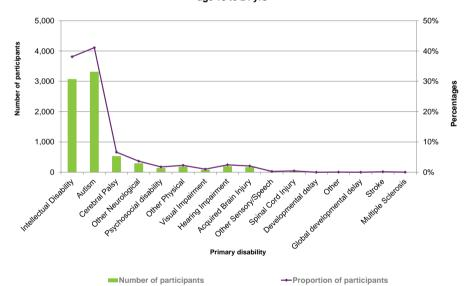
30 June 2019



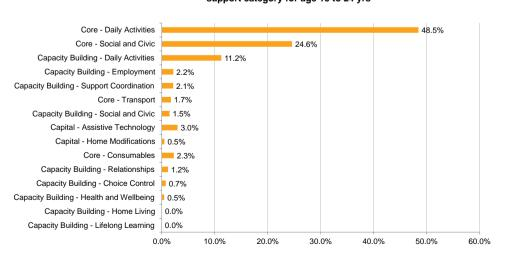
### 6.20 Description of key carer outcome domains



#### 6.22 Distribution of active participants with an approved plan by primary disability for age 15 to 24 yrs



6.24 Total annualised committed supports for active participants with an approved plan by support category for age 15 to 24 yrs

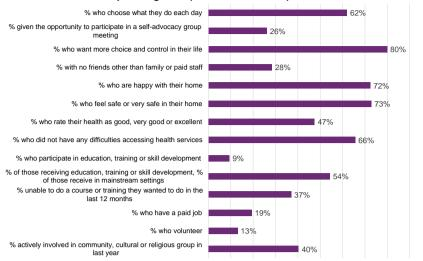




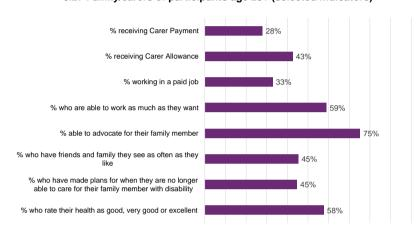
**QLD Public Dashboard** 30 June 2019

### 6. Participants and carers outcomes and support packages by participant age group

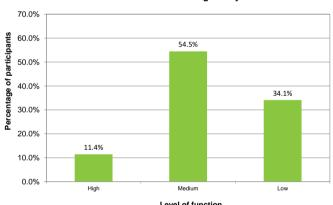
### 6.25 Participants age 25+ (selected indicators)



#### 6.27 Family/carers of participants age 25+ (selected indicators)

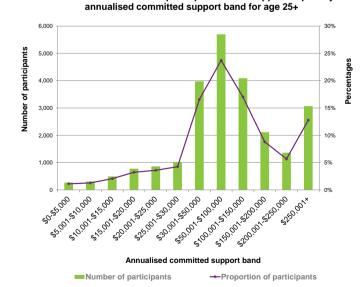


#### 6.29 Distribution of active participants with an approved plan by level of function for age 25+ yrs



Level of function
Function level 1-5: High function/low disability
Function level 6-10: Medium level function Function level 11-15: Low level of function/high disability

### 6.31 Distribution of active participants with an approved plan by



#### 6.26 Description of key participant outcome domains

The adult framework consists of 8 participant domains:

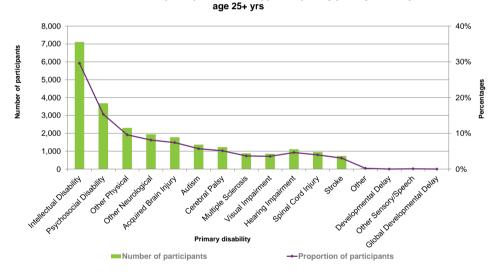
- 1. Choice and control
- 2. Daily activities 3. Relationships
- 4. Home
- 5. Health and wellbeing
- 6. Lifelong learning
- 8. Social, community and civic participation

#### 6.28 Description of key carer outcome domains

The adult framework consists of 5 family / carer domains:

- 1. Families know their rights and advocate effectively for their family member with disability
- 2. Families have the support they need to care
- 3. Families are able to gain access to desired services, programs, and activities in their community
- 4. Families have succession plans 5. Families enjoy health and wellbeing

### 6.30 Distribution of active participants with an approved plan by primary disability for



# 6.32 Total annualised committed supports for active participants with an approved plan by support category for age 25+

