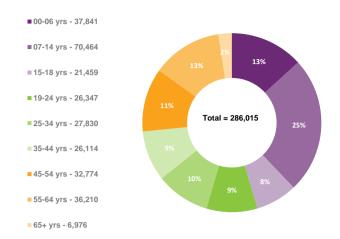
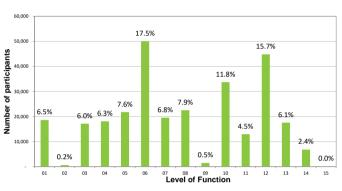


#### 1. Participant characteristics

# 1.1 Age profile of active participants with an approved plan (no. of participants)



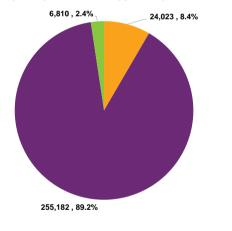
# 1.3 The level of function of active participants with an approved plan



01 = high functional capacity (low level of disability); 15 = low functional capacity (high level of disability)

■ Number of Participants

# 1.5 Culturally and Linguistically Diverse (CALD) status of active participants with an approved plan

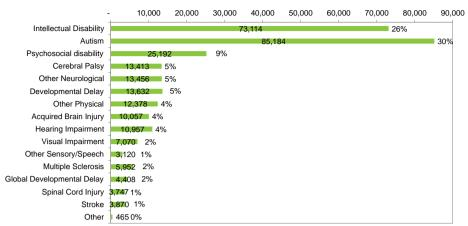


CALD background

■ Not from CALD background

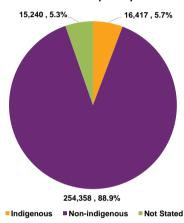
■ Not stated

#### 1.2 Primary disability of active participants with an approved plan



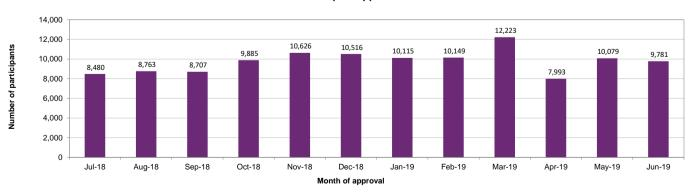
Number of participants

### 1.4 Indigenous status of active participants with an approved plan



## 2. Plan approvals

# 2.1 Month of initial plan approval



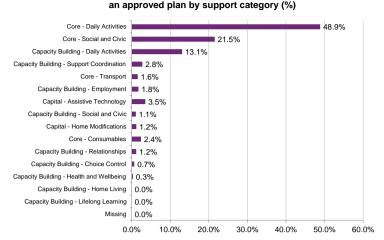
National Public Dashboard 30 June 2019

# ndis

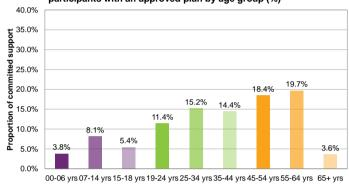
#### 3. Total annualised committed supports - most recent approved plans

\$18.9bn is included in the current plans of the 286,015 active participants.

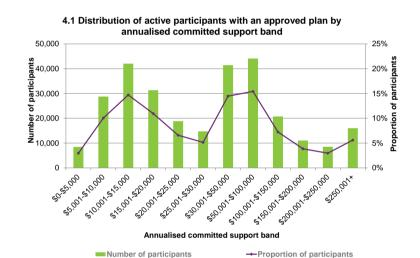
# 3.1 Total annualised committed supports for active participants with



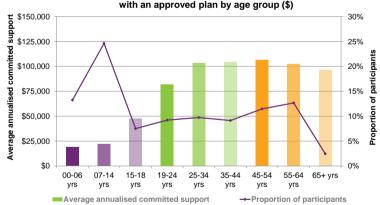
# 3.3 Total annualised committed supports for active participants with an approved plan by age group (%)



## 4. Average annualised committed supports - most recent approved plans

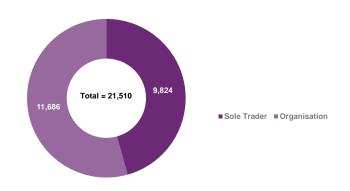


# 4.3 Average annualised committed supports for active participants

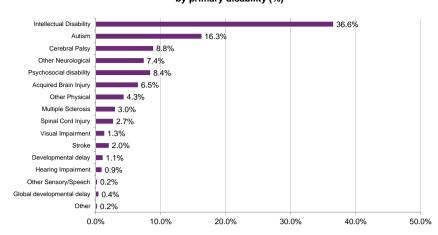


## 5. Providers

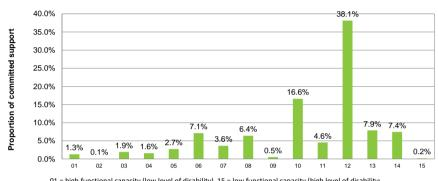
# 5.1 Registered providers as at 30 June 2019 by entity type



# 3.2 Total annualised committed supports for active participants with an approved plan by primary disability (%)



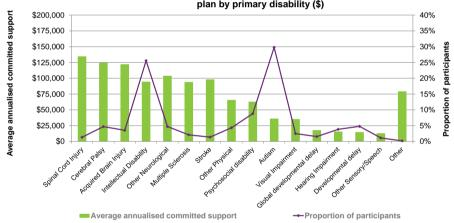
3.4 Total annualised committed supports for active participants with a function score and an approved plan by level of function (%)



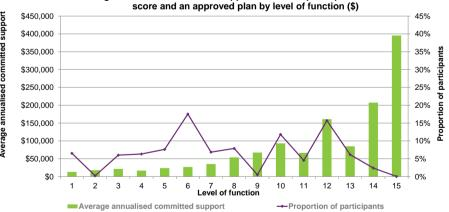
01 = high functional capacity (low level of disability) 15 = low functional capacity (high level of disability)

Level of Function

4.2 Average annualised committed supports for active participants with an approved plan by primary disability (\$)



4.4 Average annualised committed supports for active participants with a function



01 = high functional capacity (low level of disability); 15 = low functional capacity (high level of disability)

Table 5.2 Registered providers as at 30 June 2019 by registration group

Registration Group	# Providers	Registration Group	# Providers
Therapeutic Supports	10,132	Community Nursing Care	1,951
Household Tasks	6,368	Personal Activities High	1,902
Assist-Travel/Transport	4,644	Assistive Equip-Recreation	1,844
Innov Community Participation	3,616	Plan Management	1,803
Assist Prod-Pers Care/Safety	3,261	Daily Tasks/Shared Living	1,631
Early Childhood Supports	3,239	Comms & Info Equipment	1,520
Home Modification	2,782	Custom Prosthetics	1,353
Participate Community	2,649	Interpret/Translate	1,070
Personal Mobility Equipment	2,573	Specialised Disability Accommodation	
Ex Phys Pers Training	2,557	Assist Access/Maintain Employ	784
Development-Life Skills	2,421	Vision Equipment	685
Assist-Life Stage, Transition	2,414	Specialised Driver Training	666
Accommodation/Tenancy	2,381	Hearing Equipment	574
Assistive Prod-Household Task	2,378	Vehicle modifications	461
Assist Personal Activities	2,355	Spec Support Employ	292
Support Coordination	2,240	Specialised Hearing Services	172
Behaviour Support	2,147	Hearing Services	47
Group/Centre Activities	2,036	Assistance Animals	21



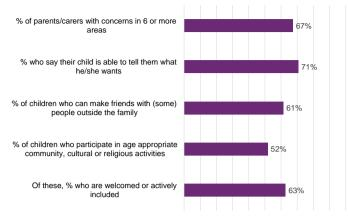


#### 6. Participants and carers outcomes and support packages by participant age group

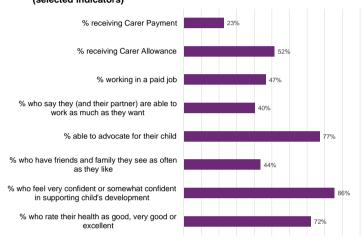
Baseline measures (i.e. on scheme entry) are collected on participants from the short-form outcomes framework (SFOF) questionnaires during the transition period. Active participants with an initial plan approved during the period 1 July 2016 to 30 June 2019 are included.

Age group: birth to end of age 6

#### 6.1 Participants 0 to before school

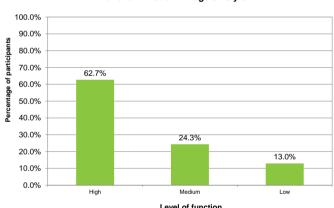


#### 6.3 Family/carers of participants 0 to 14 (selected indicators)



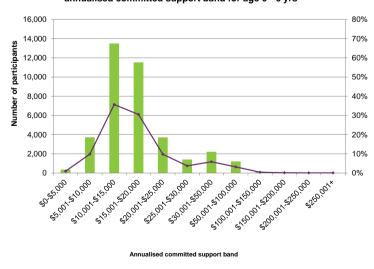
### Participant characteristics

#### 6.5 Distribution of active participants with an approved plan by level of function for age 0 - 6 yrs



**Level of function**Function level 1-5: High function/low disability
Function level 6-10: Medium level function Function level 11-15: Low level of function/high disability

#### 6.7 Distribution of active participants with an approved plan by annualised committed support band for age 0 - 6 yrs



Number of participants

-- Proportion of participants

### 6.2 Description of key participant outcome domains

30 June 2019

Outcome statements for children aged 0-6 years (or school entry):

- Children gain functional, developmental and coping skills that are appropriate to their ability and circumstances / specialist services
- 2. Children show evidence of self-determination in
- their everyday lives Children participate meaningfully in family life Children participate meaningfully in community

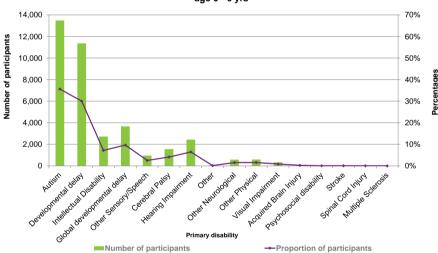
#### 6.4 Description of key carer outcome domains

Outcome statements for families / carers of children with disability aged 0-6 years:

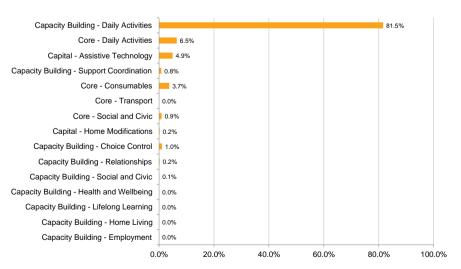
- 1. Families know their rights and advocate effectively
- for their children
- 2. Families feel supported
- Families are able to gain access to desired services, programs, and activities in their community
   Families help their children develop and learn

- 5. Families enjoy health and wellbeing

#### 6.6 Distribution of active participants with an approved plan by primary disability for age 0 - 6 yrs



#### 6.8 Total annualised committed supports for active participants with an approved plan by support category for age 0-6 yrs



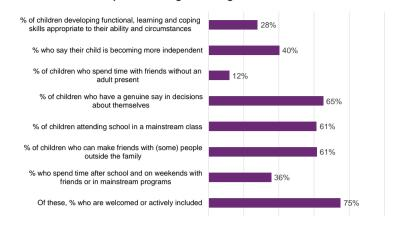
**National Public Dashboard** 



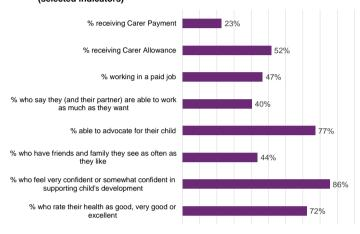
6. Participants and carers outcomes and support packages by participant age group

## ge group: age 7 to end of age 14

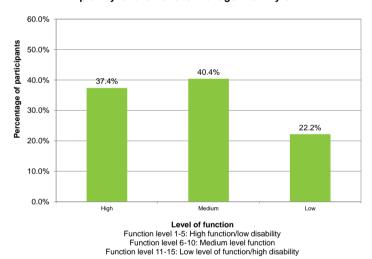
#### 6.9 Participants starting school age 7 to 14



#### 6.11 Family/carers of participants 0 to 14 (selected indicators)

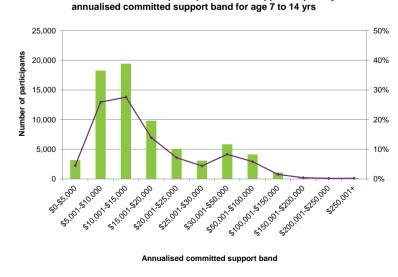


#### 6.13 Distribution of active participants with an approved plan by level of function for age 7 to 14 yrs



# Support package

# 6.15 Distribution of active participants with an approved plan by



Number of participants

-Proportion of participants

### 6.10 Description of key participant outcome domains

30 June 2019

Outcome statements for children aged 7 (or school entry) - 14 years:

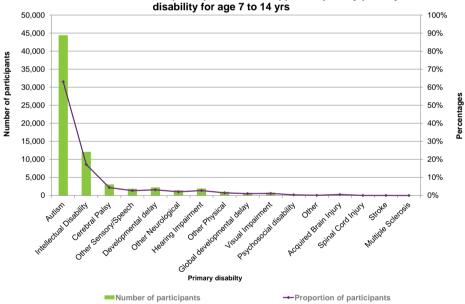
- Children gain functional, developmental and coping skills that are appropriate to their ability and circumstances / specialist services
- 2. Children show evidence of self-determination in their everyday lives
- 3. Children participate meaningfully in family life
- 4. Children participate meaningfully in community

### 6.12 Description of key carer outcome domains

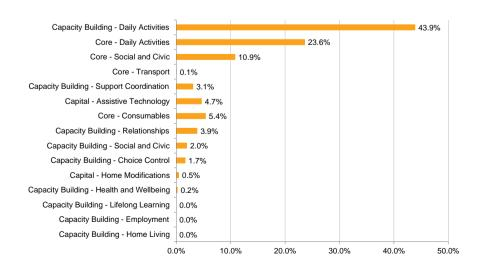
Outcome statements for families / carers of children with disability aged 7-14 years:

- Families know their rights and advocate effectively
- for their children
- Families feel supported
  Families are able to gain access to desired services, programs, and activities in their
- community
  Families help their children develop and learn
- Families enjoy health and wellbeing

# 6.14 Distribution of active participants with an approved plan by primary



#### 6.16 Total annualised committed supports for active participants with an approved plan by support category for age 7 to 14 yrs



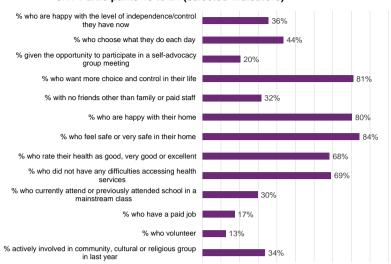


6. Participants and carers outcomes and support packages by participant age group

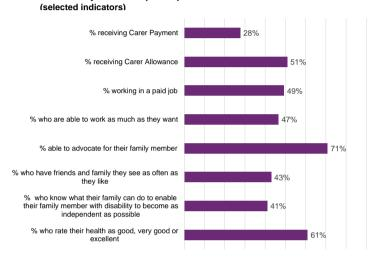
Age group: age 15 to age 24

Baseline outcomes - participants

#### 6.17 Participants 15 to 24 (selected indicators)

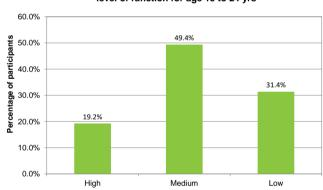


# 6.19 Family/carers of participants 15 to 24



### Participant characteristics

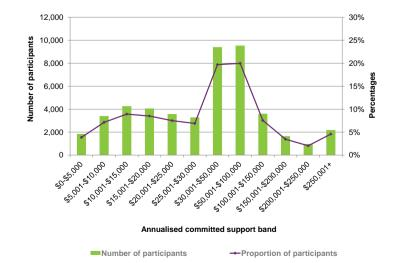
# 6.21 Distribution of active participants with an approved plan by level of function for age 15 to 24 yrs



Level of function
Function level 1-5: High function/low disability
Function level 6-10: Medium level function
Function level 11-15: Low level of function/high disability

Support packages

# 6.23 Distribution of active participants with an approved plan by annualised committed support band for age 15 to 24 yrs



#### 6.18 Description of key participant outcome domains

30 June 2019

The adult framework consists of 8 participant domains:

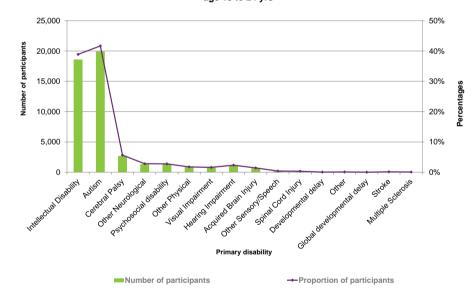
1. Choice and control
2. Daily living activities
3. Relationships
4. Home
5. Health and wellbeing
6. Lifelong learning
7. Work
8. Social, community and civic participation

### 6.20 Description of key carer outcome domains

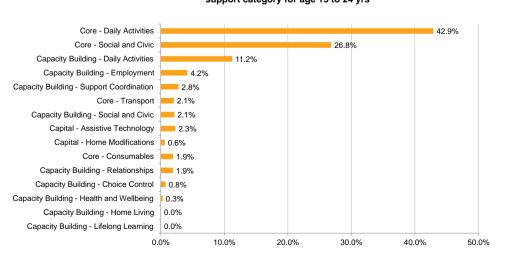
Outcome statements for families / carers of participants aged 15-24 years:

1. Families know their rights and advocate effectively for their young person with disability
2. Families have the support they need to care
3. Families are able to gain access to desired services, programs, and activities in their community
4. Families help their young person become independent
5. Families enjoy health and wellbeing

# 6.22 Distribution of active participants with an approved plan by primary disability for age 15 to 24 yrs



# 6.24 Total annualised committed supports for active participants with an approved plan by support category for age 15 to 24 yrs

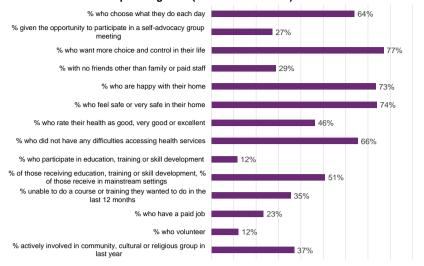




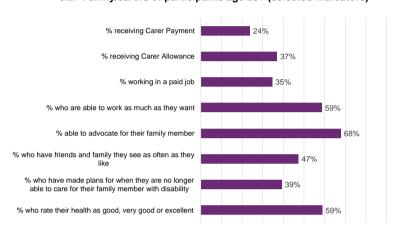
**National Public Dashboard** 30 June 2019

#### 6. Participants and carers outcomes and support packages by participant age group

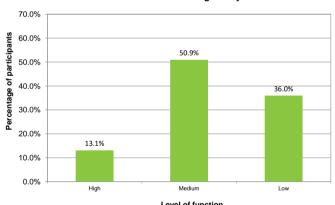
### 6.25 Participants age 25+ (selected indicators)



#### 6.27 Family/carers of participants age 25+ (selected indicators)

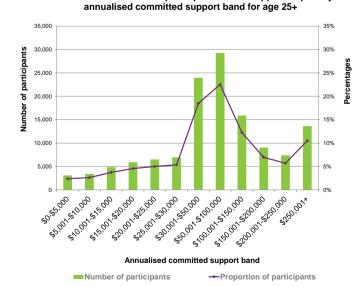


#### 6.29 Distribution of active participants with an approved plan by level of function for age 25+ yrs



Level of function
Function level 1-5: High function/low disability
Function level 6-10: Medium level function Function level 11-15: Low level of function/high disability

## 6.31 Distribution of active participants with an approved plan by



### 6.26 Description of key participant outcome domains

The adult framework consists of 8 participant domains:

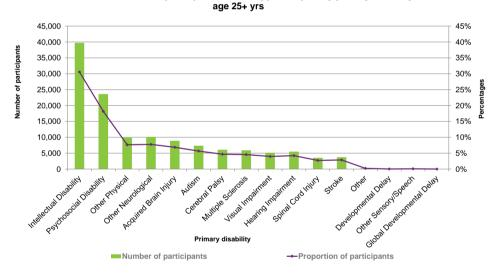
- 1. Choice and control
- 2. Daily activities 3. Relationships
- 4. Home
- 5. Health and wellbeing
- 6. Lifelong learning
- 8. Social, community and civic participation

#### 6.28 Description of key carer outcome domains

The adult framework consists of 5 family / carer domains:

- 1. Families know their rights and advocate effectively for their family member with disability
- 2. Families have the support they need to care 3. Families are able to gain access to desired services, programs, and activities in their community
- 4. Families have succession plans 5. Families enjoy health and wellbeing

## 6.30 Distribution of active participants with an approved plan by primary disability for



# 6.32 Total annualised committed supports for active participants with an approved plan by support category for age 25+

