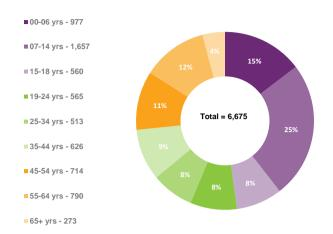


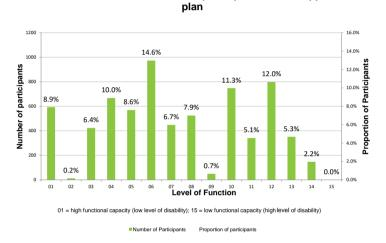
31 December 2018

1. Participant characteristics

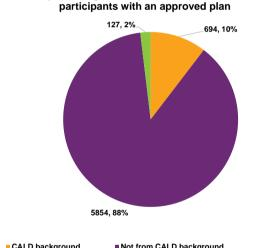
1.1 Age profile of active participants with an approved plan (no. of



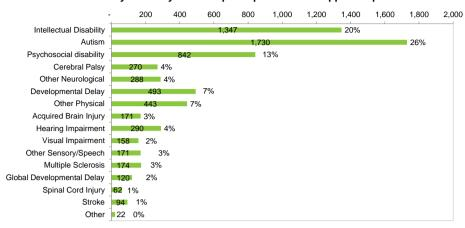
1.3 The level of function of active participants with an approved



1.5 Culturally and Linguistically Diverse (CALD) status of active

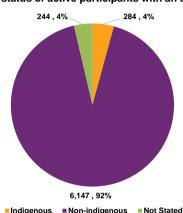


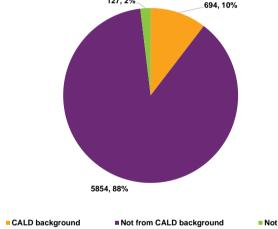
1.2 Primary disability of active participants with an approved plan



■ Number of participants Proportion of participants

1.4 Indigenous status of active participants with an approved plan



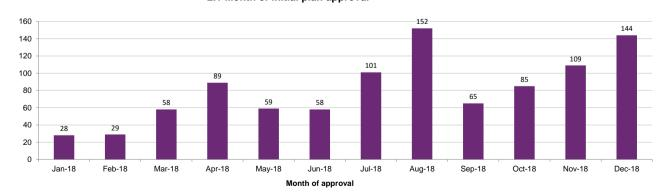


■ Not stated

2. Plan approvals

Number of partic

2.1 Month of initial plan approval

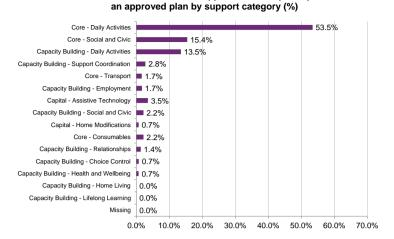




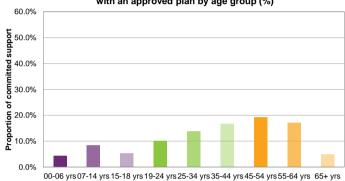
3. Total annualised committed support - most recent approved plans

\$0.4bn is included in the current plans of the 6,675 active participants.

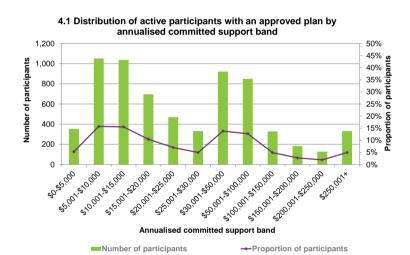
3.1 Total annualised committed support for active participants with



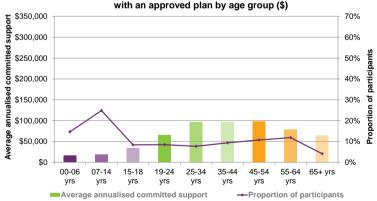
3.3 Total annualised committed support for active participants with an approved plan by age group (%)



4. Average annualised committed support - most recent approved plans

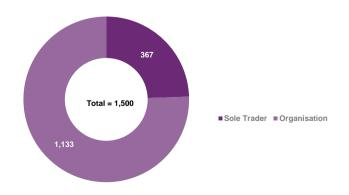




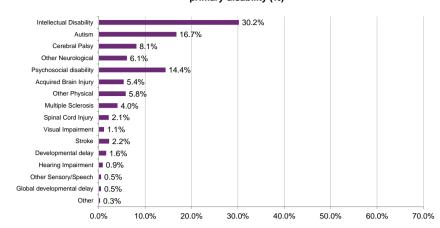


5. Providers

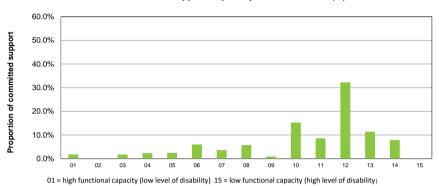
5.1 Registered providers as at 31 December 2018 by entity type



3.2 Total annualised committed support for active participants with an approved plan by primary disability (%)

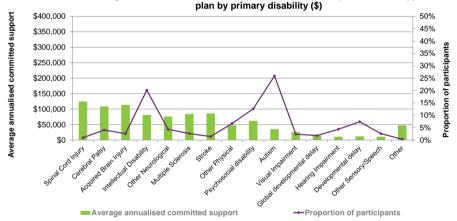


3.4 Total annualised committed support for active participants with an function score and an approved plan by level of function (%)

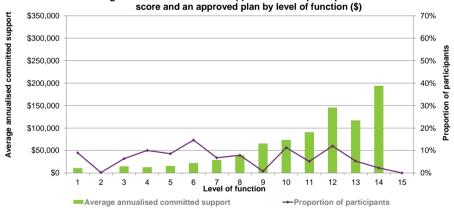


Loyal of Eunation

4.2 Average annualised committed support for active participants with an approved



4.4 Average annualised committed support for active participants with a function



01 = high functional capacity (low level of disability); 15 = low functional capacity (high level of disability);

Table 5.2 Registered providers as at 31 December 2018 by registration group

Registration Group Therapeutic Supports	# Providers Registration Group		# Providers
	297	Personal Activities High	80
Household Tasks	308	Community Nursing Care	119
Assist-Travel/Transport	232	Plan Management	48
Early Childhood Supports	132	Assistive Equip-Recreation	251
Innov Community Participation	187	Comms & Info Equipment	183
Assist Prod-Pers Care/Safety	457	Daily Tasks/Shared Living	74
Home Modification	181	Custom Prosthetics	105
Participate Community	111	Interpret/Translate	72
Personal Mobility Equipment	328	Specialised Disability Accommodation	77
Ex Phys Pers Training	151	Assist Access/Maintain Employ	57
Development-Life Skills	108	Specialised Driver Training	57
Accommodation/Tenancy	52	Vision Equipment	71
Assistive Prod-Household Task	220	Hearing Equipment	69
Assist-Life Stage, Transition	111	Vehicle modifications	51
Assist Personal Activities	95	Spec Support Employ	19
Support Coordination	72	Specialised Hearing Services	15
Behaviour Support	85	Hearing Services	9
Group/Centre Activities	75	Assistance Animals	4

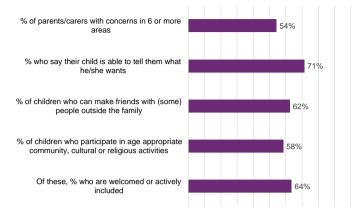


6. Participants and carers outcomes and support packages by participant age group

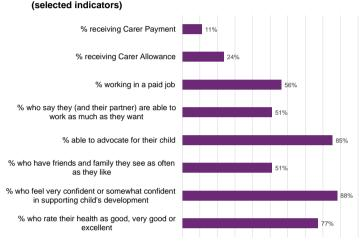
Baseline measures are collected on participants from the short-form outcomes framework (SFOF) questionnaires during the transition period. Active participants with an initial plan approved during the period 1 July 2016 to 31 December 2018

Age group: birth to end of age 6

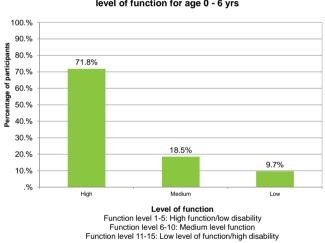
6.1 Participants 0 to before school



6.3 Family/carers of participants 0 to 14

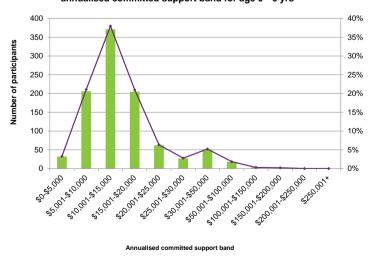


6.5 Distribution of active participants with an approved plan by level of function for age 0 - 6 yrs



Support packages

6.7 Distribution of active participants with an approved plan by annualised committed support band for age 0 - 6 yrs



Number of participants

--Proportion of participants

6.2 Description of key participant outcome domains

Outcome statements for children aged 0-6 years (or school entry):

- Children gain functional, developmental and coping skills that are appropriate to their ability and circumstances / specialist services
- 2. Children show evidence of self-determination in their everyday lives
- Children participate meaningfully in family life
- Children participate meaningfully in community

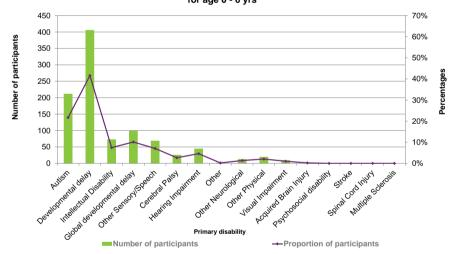
6.4 Description of key carer outcome domains

Outcome statements for families / carers of children with disability aged 0-6 years:

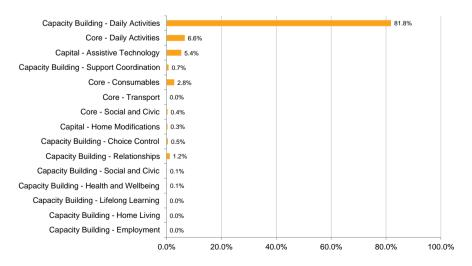
- 1. Families know their rights and advocate effectively for their children
- 2. Families feel supported
- Families are able to gain access to desired services, programs, and activities in their community
 Families help their children develop and learn

- 5. Families enjoy health and wellbeing

6.6 Distribution of active participants with an approved plan by primary disability for age 0 - 6 yrs



6.8 Total annualised committed support for active participants with an approved plan by support category for age 0-6 yrs



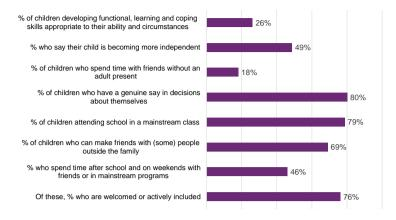
ACT Public Dashboard



6. Participants and carers outcomes and support packages by participant age group

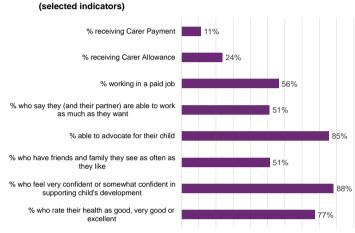
Age group: age 7 to end of age 14
Baseline outcomes - participants

6.9 Participants starting school age 7 to 14



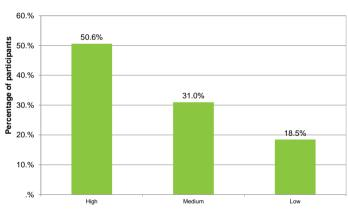
Basalina autoomas - family

6.11 Family/carers of participants starting school age 0 to 14



Participant characteristics

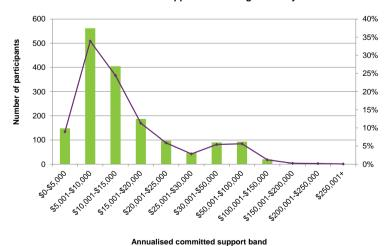
6.13 Distribution of active participants with an approved plan by level of function for age 7 to 14 yrs



Level of function
Function level 1-5: High function/low disability
Function level 6-10: Medium level function
Function level 11-15: Low level of function/high disability

Support packages

6.15 Distribution of active participants with an approved plan by annualised committed support band for age 7 to 14 yrs



Number of participants

→ Proportion of participants

6.10 Description of key participant outcome domains

31 December 2018

Outcome statements for children aged 7 (or school entry) - 14 years:

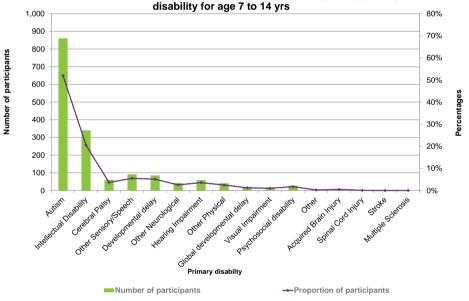
- Children gain functional, developmental and coping skills that are appropriate to their ability and circumstances / specialist services
- Children show evidence of self-determination in their everyday lives
- 3. Children participate meaningfully in family life
- 4. Children participate meaningfully in community

6.12 Description of key carer outcome domains

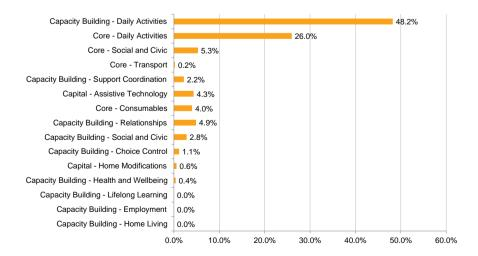
Outcome statements for families / carers of children with disability aged 7-14 years:

- 1. Families know their rights and advocate effectively for their children
- 2. Families feel supported
- Families are able to gain access to desired services, programs, and activities in their community
- 4. Families help their children develop and learn
- 5. Families enjoy health and wellbeing

6.14 Distribution of active participants with an approved plan by primary



6.16 Total annualised committed support for active participants with an approved plan by support category for age 7 to 14 yrs

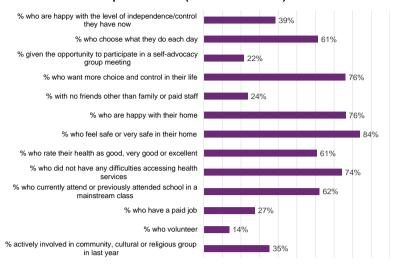




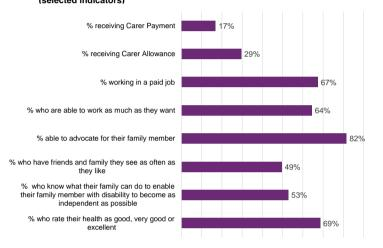
6. Participants and carers outcomes and support packages by participant age group

Age group: age 15 to age 24

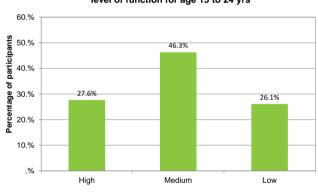
6.17 Participants 15 to 24 (selected indicators)



6.19 Family/carers of participants 15 to 24 (selected indicators)



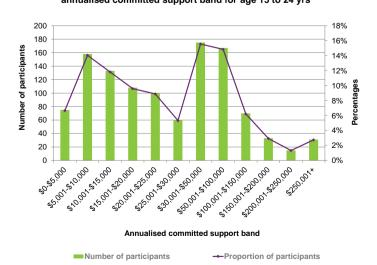
6.21 Distribution of active participants with an approved plan by level of function for age 15 to 24 yrs



Level of function Function level 1-5: High function/low disability Function level 6-10: Medium level function Function level 11-15: Low level of function/high disability

Support packages

6.23 Distribution of active participants with an approved plan by annualised committed support band for age 15 to 24 yrs



6.18 Description of key participant outcome domains

31 December 2018

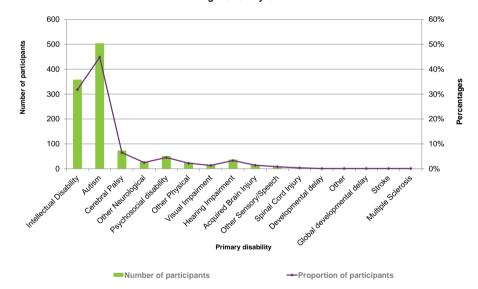


6.20 Description of key carer outcome domains

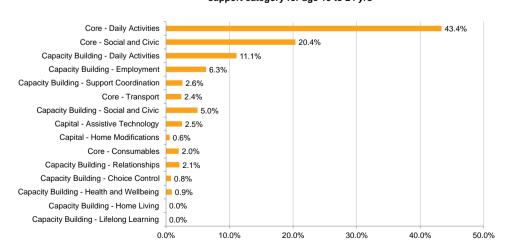
Outcome statements for families / carers of participants aged 15-24 years:


- Families know their rights and advocate effectively for their young person with disability
 Families have the support they need to care
- 3. Families are able to gain access to desired services, programs, and activities in their
- 4. Families help their young person become independent
- 5. Families enjoy health and wellbeing

6.22 Distribution of active participants with an approved plan by primary disability for age 15 to 24 yrs



6.24 Total annualised committed support for active participants with an approved plan by support category for age 15 to 24 yrs

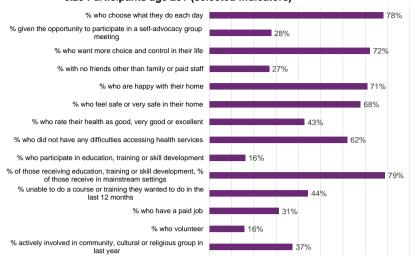




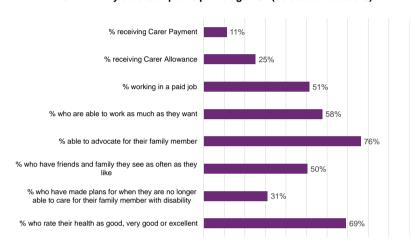
6. Participants and carers outcomes and support packages by participant age group

Age group: age 25+

6.25 Participants age 25+ (selected indicators)

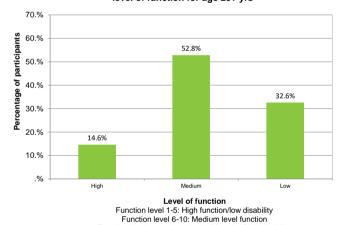


6.27 Family/carers of participants age 25+ (selected indicators)



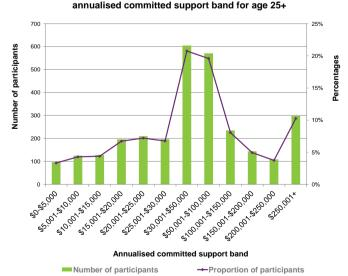
Participant characteristics

6.29 Distribution of active participants with an approved plan by level of function for age 25+ yrs



6.31 Distribution of active participants with an approved plan by

Function level 11-15: Low level of function/high disability



6.26 Description of key participant outcome domains

31 December 2018

The adult framework consists of 8 participant

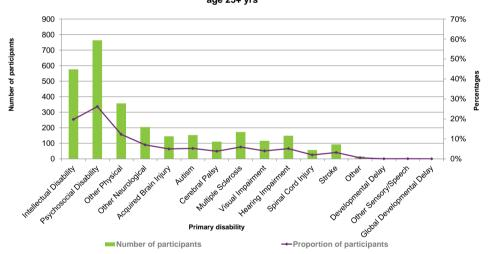
- 1. Choice and control
- 2. Daily activities 3. Relationships
- 5. Health and wellbeing
- 6. Lifelong learning
- 7. Work
- 8. Social, community and civic participation

6.28 Description of key carer outcome domains

The adult framework consists of 5 family / carer

- 1. Families know their rights and advocate
- effectively for their family member with disability 2. Families have the support they need to care 3. Families are able to gain access to desired
- services, programs, and activities in their community
- 4. Families have succession plans
- 5. Families enjoy health and wellbeing

6.30 Distribution of active participants with an approved plan by primary disability for age 25+ yrs



6.32 Total annualised committed support for active participants with an approved plan by support category for age 25+

